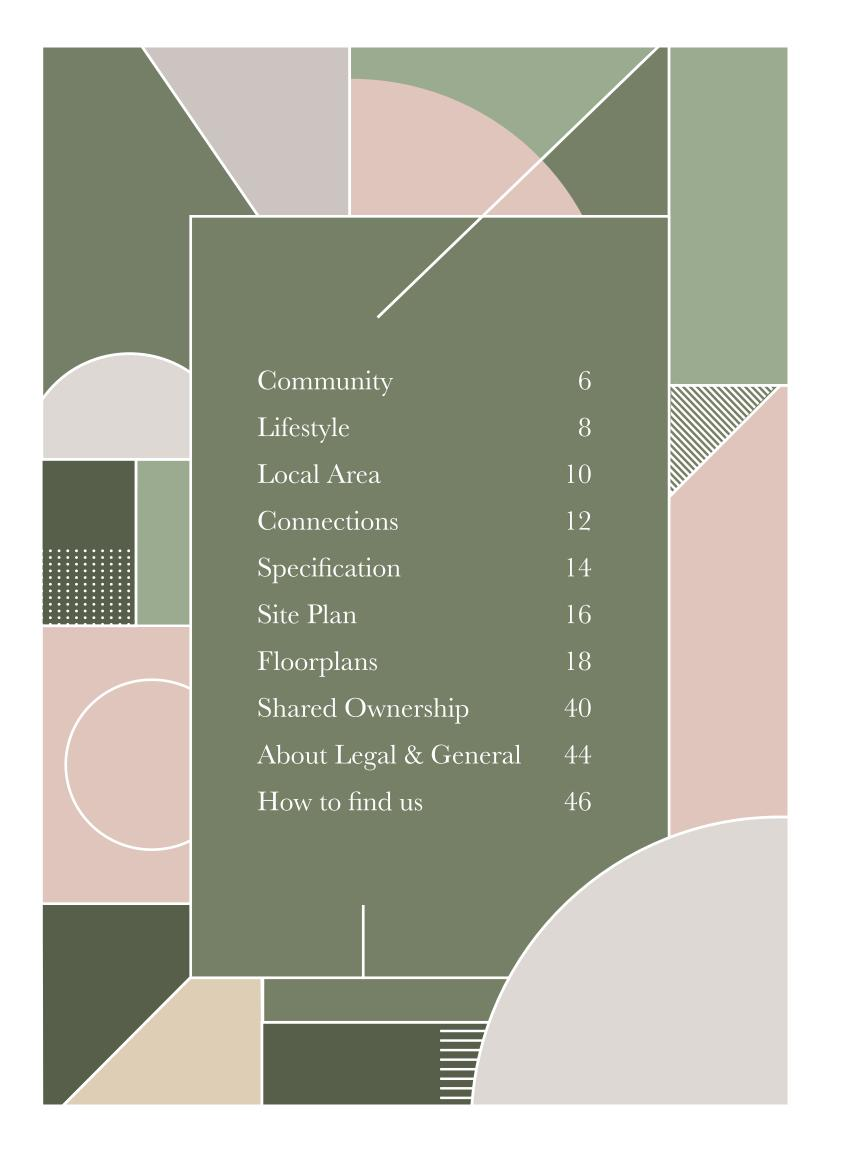
Shared Ownership




Studio, 1 & 2 bedroom apartments





Welcome to The acer apartments at White City Living



hotspots you'll find on your doorstep. Just minutes from some of the capital's greatest shopping, arts, entertainment and education, this stunning collection of apartments has been designed and built to the highest specification by St James, part of the Berkeley Group, and made accessible through Shared Ownership by Legal & General Affordable Homes. Take your dream of owning a space in the city to a whole new level.



HE ACER APARTMENTS
WHITE CITY LIVING

WELCOME TO THE

community

The Acer Apartments are located within the spectacular White City Living development, which, in itself, forms a tight community at the heart of this sought-after area. While each apartment's interior has been designed to offer the perfect personal space, just as much time and effort has been spent creating a remarkable selection of shared spaces for everyone to enjoy. The result is a relaxed and welcoming environment.

Discover Amazon's new store which sells items that website users rate 4 stars and above, and then take a walk under the railway arches to explore all that Westfield has to offer.







6



THE PLACE TO LOSE yourself

Every aspect of White City Living aims to create a true oasis in the city, not least its eight acres of extraordinary parks and gardens. These expertly crafted outdoor spaces achieve absolute serenity and make the perfect place to unwind.

Reflect on a busy week in the oriental water gardens, find your perfect escape in the six-acre public park or let your stresses trickle away to the relaxing sound of one of many

unique water features. Over 15,000 plants and trees combined with Wi-Fi access throughout the park makes it possible to strike the ultimate work/life balance.

As a resident of White City Living you will have access to the dedicated Residents' App where you can interact with the concierge and find general information about the development and things going on in the community.

THE ACER APARTMENTS

WHITE CITY LIVING

BE A PRODUCT of your surroundings





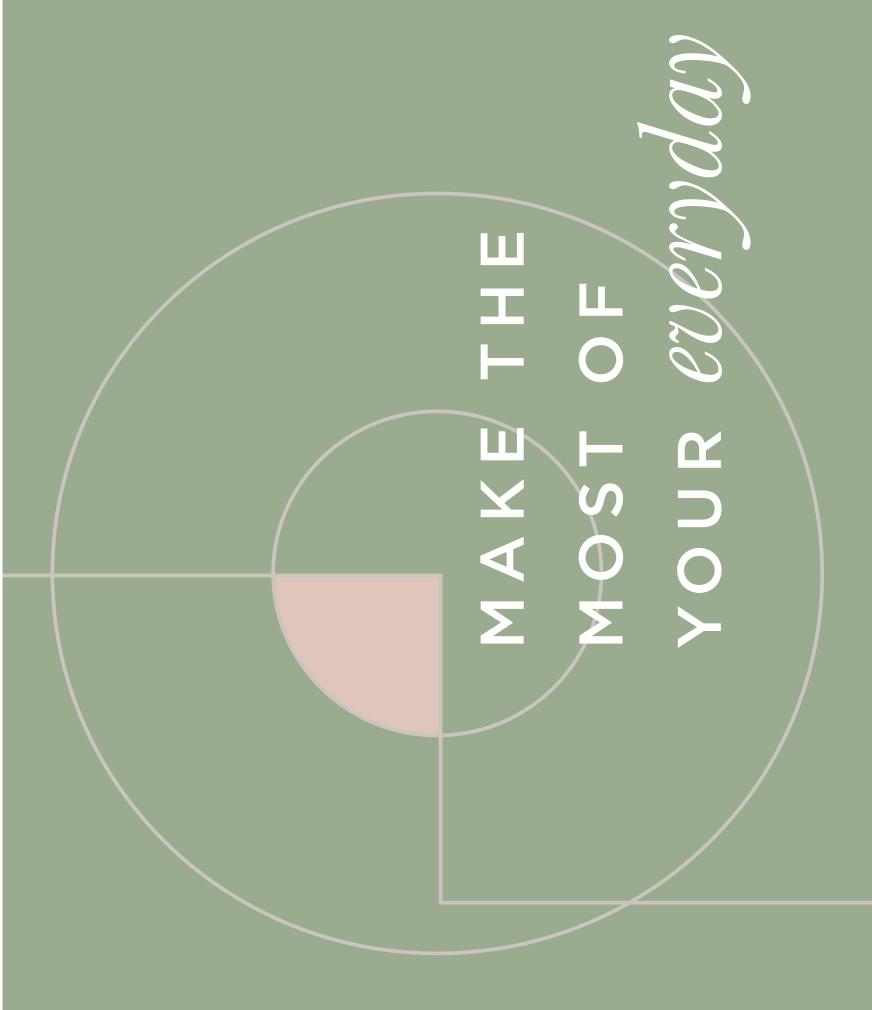


To say there's a lot going on in White City would be an understatement. It's currently one of the most exciting places to be in London - and for good reason.

An obvious attraction is Westfield London, the largest shopping centre in Europe offering nearly 400 stores, cafés and restaurants, 20 cinema screens, bowling and mini golf.

The neighbouring BBC Studios brings unbeatable talent to the area. This is reflected in a thriving arts and entertainment scene, including independent film at Electric Cinema, endless inspiration at the Design Museum and a hive of collaborative creativity at White City House, one of the latest additions to the Soho Works members' club.

Nearby Holland Park is the perfect place to unwind, with its 54 acres of beautiful gardens and natural woodland.



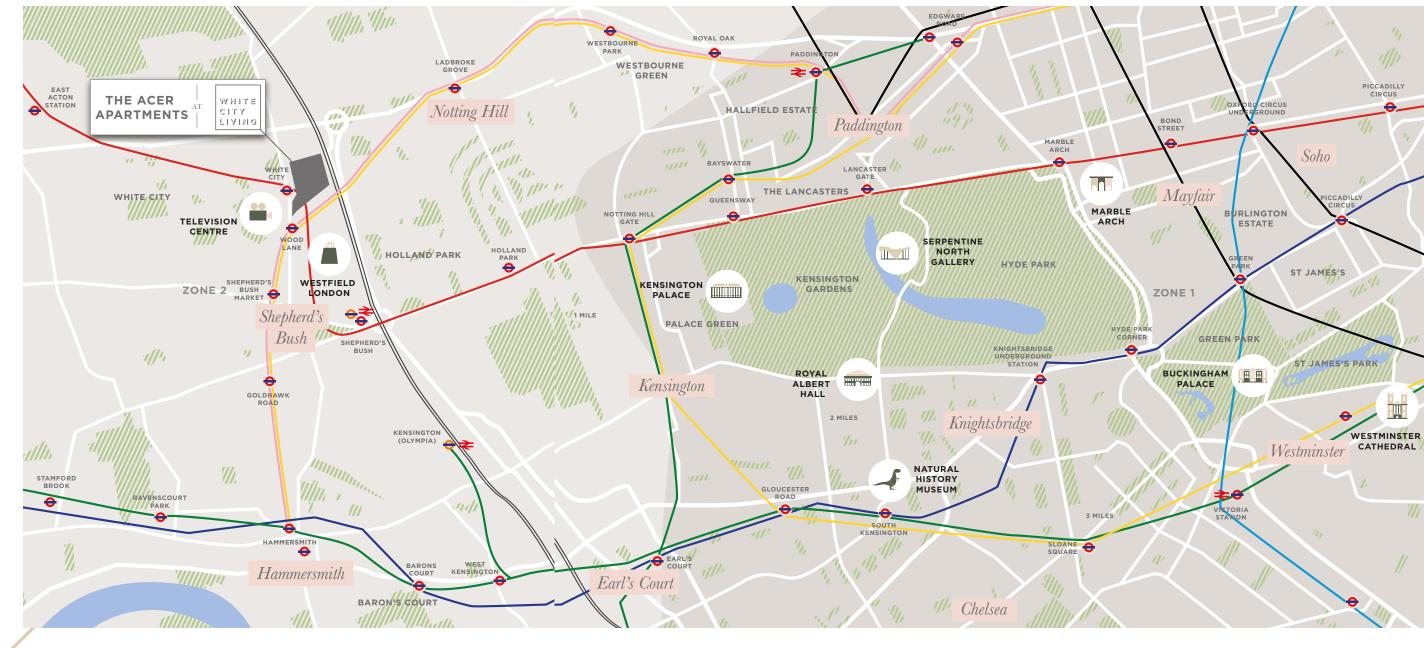
10

WHITE CITY LIVING THE ACER APARTMENTS

Better connected living

It could be the bright lights of the West End, the irresistible charm of Notting Hill or the exclusive glamour of Bond Street. Whatever side of London you love, the choice of travel options puts it all within easy reach.

The Car Club provides an alternative via its user-friendly app, offering affordable trips which include fuel, insurance, and London Congestion Charge. You'll also have peace of mind, with reliable 24/7 breakdown cover and customer support.



Tube

CENTRAL LINE -WHITE CITY STATION

2 min Shepherd's Bush 5 min Notting Hill Gate **Bond Street** 12 min 13 min Oxford Circus 22 min Bank London Liverpool St 24 min 33 min Stratford

HAMMERSMITH & CITY LINE -WOOD LANE STATION

3 min Ladbroke Grove 5 min Hammersmith 8 min Paddington 13 min Baker Street 17 min **Euston Square** 22 min Farringdon 35 min Whitechapel

White City Bus Station

31	Holland Park, Notting Hill Gate & Camden Town Station
49	The Design Museum & Kensington Palace
148	Marble Arch, Hyde Park Corner, Parliament Square & Imperial War Museum
207	Ealing Broadway Station & Bond Street
228	Willesden Junction Station & Central Middlesex Hospital
237	Stamford Brook Station & Kew Bridge Station
260	Acton Main Line Station & Golders Green Station
316	Latimer Road Station
607	Uxbridge Station


Walk

ROUTES:	STOPS INCLUDE:		
31	Holland Park, Notting Hill Gate & Camden Town Station	Bluebird Café	2 min
49	The Design Museum & Kensington Palace	Westfield London Endo at the Rotunda	3 min 4 min
148	Marble Arch, Hyde Park Corner, Parliament Square & Imperial War Museum	(Above Electric Cinema) White City Bus Station	5 min
207	Ealing Broadway Station & Bond Street	Troubadour Theatre Butterscotch Bakery	5 min 7 min
228	Willesden Junction Station & Central Middlesex Hospital	Bush Theatre O2 Shepherd's	10 min 12 min
237	Stamford Brook Station & Kew Bridge Station	Bush Empire	
260	Acton Main Line Station & Golders Green Station		
316	Latimer Road Station		

Cycle

Portobello Road	12 min
Design Museum	12 min
Hammersmith Embankment	14 min
Kensington High Street	15 min
Hyde Park	20 min
Victoria & Albert Museum	21 min
Knightsbridge	23 min

Map not to scale. Journey times are taken from tfl.gov.uk and google.co.uk/maps and are approximate only. Tube lines only show a selection of stations on each line. Distances are taken from $google.co.uk/maps \ and \ are \ approximate \ only. \ Bus \ information \ taken from \ tfl.gov.uk/bus/stop/490003375AP/white-city-bus-station.$



KITCHEN

- Contemporary Euro Cucina handleless white kitchen with grey laminate worktop and upstand
- Under-unit lighting to wall cabinets
- Stainless steel 1.5 bowl sink with chrome mixer tap
- Stainless steel splashback to hob
- Induction hob, stainless steel single oven and integrated cooker hood
- Integrated washing machine, dishwasher* and fridge/freezer

BATHROOM

- Twyfords contemporary white sanitaryware
- White bath with thermostatic shower and glass screen
- Chrome mixer tap to basin
- · White brick effect wall tiling
- Chrome electric heated towel rail
- Mirror above vanity area

SHOWER ROOM

- Twyfords contemporary white sanitaryware
- White shower tray with thermostatic shower valve and glass enclosure
- Chrome mixer tap to basin
- White brick effect wall tiling
- Chrome electric heated towel rail
- Mirror above vanity area

FLOORING

- Karndean wood effect flooring to hall and kitchen/living/dining area
- Floor tiles to bathroom and shower room
- Carpet to bedrooms

GENERAL

- Aluminium framed full height double glazed windows
- Ceilings painted matt white, walls painted in Dusted Moss
- Architraves and skirtings painted satin white
- Roller blinds to all windows
- Flush white internal doors with lever on rose chrome door furniture
- Heating and hot water provided via District heating system. Heat Interface Unit (HIU) within each apartment registers usage. Heating provided by white contemporary radiators
- Letter boxes to apartment front doors
- NHBC 10-year warranty and 1-year St James' warranty

ELECTRICAL

- Video entry system
- White LED downlights to living room, bathroom and shower room
- Pendant lighting to bedrooms
- Chrome sockets and switches throughout**
- TV point to living room
- Superfast broadband provision via Hyperoptic. Subject to purchaser subscription
- Sprinkler system and heat detector
- Shaver socket to bathroom and shower room

COMMUNAL AREAS

- Lifts to all floors
- Carpet to lobby and corridors
- Landscaped gardens at ground level and communal roof terrace on Level 15
- Cycle storage

CONCIERGE & ESTATE MANAGEMENT

- Access to 24-hour concierge
- 24-hour estate management and security
- Access to White City Residents' App

*Some apartments have a slimline dishwasher, please clarify with a Sales Consultant. **Selected apartments have white sockets and switches, please clarify with a Sales Consultant.

Specification correct at time of broadcast, but is subject to change without notice. Unless specifically incorporated in writing into the sales contract the specification is not intended to form part of any contract or warranty.





THE ACER APARTMENTS WHITE CITY LIVING

Floor 13



STUDIO



1 BEDROOM

<u>1311</u>

Kitchen/Living/Dining Area

419 sq. ft.

5.59m × 3.00m 18'4" × 9'10"

Bedroom

4.39m × 2.19m 14′5″ × 7′2″

Total Area

38.9 sq. m.

<u>1313</u>

Kitchen/Living/Dining Area

6.95m × 2.10m 22'10" × 6'11"

Bedroom

3.70m × 2.12m 12'2" × 7'0"

Total Area

37.1 sq. m. 399 sq. ft. <u>1314</u>

Kitchen/Living/Dining Area

5.42m × 3.05m 17′10″ × 10′0″

Bedroom 4.19m × 2.19m 13′9″ × 7′2″

Total Area

37 sq. m. 398 sq. ft. <u>1302</u>

Kitchen/Living/Dining Area

Bedroom

4.84m × 2.97m 15′11″ × 9′9″

Total Area

54.9 sq. m. 591 sq. ft.

6.72m × 4.00m 22′1″ × 13′2″

<u>1303</u>

Kitchen/Living/Dining Area

Bedroom 5.24m × 2.92m 17'2" × 9'7"

7.43m × 4.44m 24′5″ × 14′7″

Total Area

57.1 sq. m. 615 sq. ft.

Kitchen/Living/Dining Area

6.36m × 3.50m 20′11" × 11′6"

3.76m × 3.72m 12'4" × 12'2"

538 sq. ft.

1 BEDROOM

1304

Kitchen/Living/Dining Area

7.43m × 4.44m 24′5″ × 14′7″

Bedroom

5.24m × 2.89m 17'2" × 9'6"

615 sq. ft.

Total Area

57.1 sq. m.

<u>1306</u>

Kitchen/Living/Dining Area 7.06m × 3.57m 23′2″ × 11′9″

Bedroom

4.75m × 2.73m 15′7″ × 9′0″

Total Area

574 sq. ft. 50 sq. m.

1309

Kitchen/Living/Dining Area 7.34m × 3.86m 24'1" × 12'8"

Bedroom

5.02m × 2.73m 16'6" × 8'11"

Total Area

538 sq. ft. 50 sq. m.

1310

Kitchen/Living/Dining Area 6.55m × 3.59m 21'6" × 11'10"

Bedroom

Total Area 50.1 sq. m.

5.02m × 3.18m 16'6" × 10'5"

539 sq. ft.

Total Area

Bedroom

50 sq. m.

1312

Bedroom 1

Bedroom 2

<u>1315</u>

2 BEDROOM

1301

Kitchen/Living/Dining Area

5.05m × 4.16m 16'7" × 13'8" Bedroom 1

5.21m × 2.72m 17'1" × 8'11"

Bedroom 2

3.60m × 2.37m 11′10″ × 7′9″

701 sq. ft.

Total Area sq. m. 1305

Kitchen/Living/Dining Area 8.33m × 5.04m 27'4" × 16'7"

Bedroom 1

4.92m × 2.75m 16'2" × 9'1"

Bedroom 2

3.62m × 2.17m 11'11" × 7'1"

Total Area

667 sq. ft. 62 sq. m.

1307

Kitchen/Living/Dining Area 7.83m × 3.17m 25′8″ × 10′5″

Bedroom 1

4.92m × 2.79m 16'2" × 9'2"

Bedroom 2 3.69m × 2.14m 12'2" × 7'0"

687 sq. ft.

Total Area 63.8 sq. m. 1308 点 Kitchen/Living/Dining Area

Total Area

70.4 sq. m.

7.34m × 3.96m 24′1″ × 13′0″ Bedroom 1

4.42m × 2.97m 14'6" × 9'9"

Bedroom 2 3.44m × 2.42m 11'4" × 7'11"

Total Area 758 sq. ft.

3.18m × 2.59m 10′6″ × 8′6″

61.4 sq. m.

661 sq. ft.

Kitchen/Living/Dining Area

8.27m × 3.15m 27'2" × 10'4"

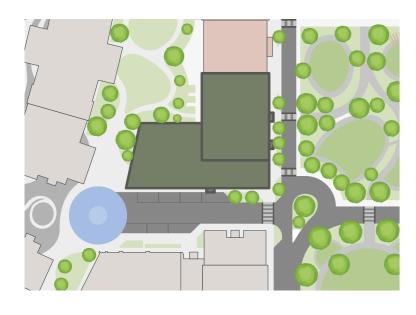
4.09m × 3.32m 13′5″ × 10′11″



^{🖒 -} Wheelchair Adaptable

THE ACER APARTMENTS WHITE CITY LIVING

Floor 14





STUDIO

<u>1411</u>

Kitchen/Living/Dining Area 5.59m × 3.00m 18'4" × 9'10"

Bedroom

4.39m × 2.19m 14′5″ × 7′2″

Total Area

38.9 sq. m. 419 sq. ft. <u>1413</u>

Kitchen/Living/Dining Area

6.95m × 2.10m 22′10″ × 6′11″

Bedroom

3.70m × 2.12m 12'2" × 7'0"

Total Area

37.1 sq. m. 399 sq. ft. 1414

Kitchen/Living/Dining Area 5.42m × 3.05m 17′10″ × 10′0″

4.19m × 2.19m 13′9″ × 7′2″

Bedroom

Total Area

37 sq. m. 398 sq. ft. **1402**

Kitchen/Living/Dining Area 6.72m × 4.00m 22′1″ × 13′2″

1 BEDROOM

Bedroom

4.84m × 2.97m 15′11″ × 9′9″

591 sq. ft.

Total Area 54.9 sq. m. Bedroom

1403 よ

Total Area

57.1 sq. m. 615 sq. ft.

Kitchen/Living/Dining Area

8.24m × 3.79m 27′1″ × 12′5″

4.67m × 3.57m 15′4″ × 11′9″

1 BEDROOM

1404 **5**.

Kitchen/Living/Dining Area

8.24m × 3.79m 27'1" × 12'5"

Bedroom 4.67m × 2.97m 15'4" × 9'9"

Total Area

57.1 sq. m. 615 sq. ft. 1406

Kitchen/Living/Dining Area 7.06m × 3.57m 23'2" × 11'9"

Bedroom

4.75m × 2.73m 15′7″ × 9′0″

Total Area

53.3 sq. m. 574 sq. ft. <u>1409</u>

Kitchen/Living/Dining Area 7.35m × 3.86m 24′1″ × 12′8″

Bedroom

5.02m × 2.72m 16'6" × 8'11"

Total Area

50 sq. m. 538 sq. ft. 1410

Kitchen/Living/Dining Area 6.55m × 3.59m 21'6" × 11'10"

Bedroom

5.02m × 3.18m 16'6" × 10'5"

539 sq. ft.

Total Area

50.1 sq. m.

<u>1415</u>

Kitchen/Living/Dining Area 6.36m × 3.50m 20′11" × 11′6"

Bedroom

3.76m × 3.72m 12'4" × 12'2"

Total Area

538 sq. ft.

2 BEDROOM

1401

Kitchen/Living/Dining Area 5.05m × 4.16m 16'7" × 13'8"

Bedroom 1

5.21m × 2.72m 17'1" × 8'11"

Bedroom 2

3.60m × 2.37m 11′10″ × 7′9″

Total Area

701 sq. ft. sq. m.

1405

Kitchen/Living/Dining Area

8.33m × 2.74m 27'4" × 9'0"

Bedroom 1

4.92m × 2.75m 16'2" × 9'1"

Bedroom 2 3.62m × 2.17m 11'11" × 7'1"

Total Area 667 sq. ft. 62 sq. m.

1407

Kitchen/Living/Dining Area 7.83m × 3.17m 25′8″ × 10′5″

Bedroom 1

4.92m × 2.79m 16'2" × 9'2"

Bedroom 2 3.69m × 2.14m 12'2" × 7'0"

Total Area 63.8 sq. m. 687 sq. ft. 1408 点

Kitchen/Living/Dining Area 7.34m × 3.96m 24'1" × 13'0"

Bedroom 1

Total Area

70.4 sq. m.

4.42m × 2.97m 14'6" × 9'9"

Bedroom 2 3.44m × 2.42m 11'4" × 7'11"

758 sq. ft.

3.18m × 2.59m 10′6″ × 8′6″

Total Area

61.4 sq. m.

Bedroom 1

Bedroom 2

1412

661 sq. ft.

Kitchen/Living/Dining Area

8.27m × 2.95m 27'2" × 9'8"

4.06m × 3.19m 13'4" × 10'6"

St - Store رج - Wheelchair Adaptable





Communal Terrace

STUDIO

1501

Kitchen/Living/Dining Area
7.83m × 3.49m 25'8" × 11'6"

Bedroom

4.80m × 2.45m 15′9″ × 8′1″

Total Area

40.4 sq. m. 435 sq. ft.

1502

Kitchen/Living/Dining Area
7.83m × 2.58m 25'8" × 8'6"

Bedroom

4.75m × 2.21m 15′7″ × 7′3″

Total Area

37.2 sq. m. 400 sq. ft.

1503

Kitchen/Living/Dining Area

7.83m × 2.71m 25′8″ × 8′11″

Bedroom

5.81m × 2.20m 19'1" × 7'3"

Total Area

40.2 sq. m. 433 sq. ft.

1 BEDROOM

1504 点

Kitchen/Living/Dining Area

8.24m × 3.79m 27'1" × 12'5"

Bedroom

4.67m × 3.57m 15'4" × 11'9"

Total Area

57.1 sq. m. 615 sq. ft.

1505 点

Kitchen/Living/Dining Area

8.24m × 3.79m 27'1" × 12'5"

Bedroom

4.67m × 3.57m 15′4″ × 11′9″

615 sq. ft.

Total Area

57.1 sq. m.

1507

Kitchen/Living/Dining Area

7.06m × 3.57m 23′2″ × 11′9″

Bedroom

4.75m × 2.73m 15′7″ × 9′0″

Total Area

53.3 sq. m. 574 sq. ft.

2 BEDROOM

1506

Kitchen/Living/Dining Area

8.33m × 5.04m 27'4" × 16'7"

Bedroom 1

4.92m × 2.75m 16'2" × 9'1"

Bedroom 2

3.62m × 2.17m 11'11" × 7'1"

Total Area

62 sq. m. 667 sq. ft.

1508

Kitchen/Living/Dining Area

7.83m × 3.04m 25'8" × 10'0"

Bedroom 1

4.92m × 2.88m 16'2" × 9'5"

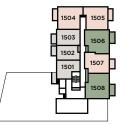
Bedroom 2

3.59m × 2.17m 11′10″ × 7′2″

Total Area

66.3 sq. m. 714 sq. ft.





St - Store

先 - Wheelchair Adaptable







STUDIO

1601

Kitchen/Living/Dining Area

7.83m × 3.49m 25′8″ × 11′6″

Bedroom

4.80m × 2.45m 15′9″ × 8′1″

Total Area

40.4 sq. m. 435 sq. ft.

1602

Kitchen/Living/Dining Area

7.83m × 2.71m 25'8" × 8'11"

Bedroom

5.81m × 2.20m 19'1" × 7'3"

Total Area

37.2 sq. m. 400 sq. ft.

1603

Kitchen/Living/Dining Area

7.83m × 2.71m 25'8" × 8'11"

Bedroom

5.81m × 2.20m 19'1" × 7'3"

Total Area

40.2 sq. m. 422 sq. ft.

1 BEDROOM

1604 失

Kitchen/Living/Dining Area

8.24m × 3.79m 27′1″ × 12′5″

Bedroom

4.67m × 3.57m 15′4″ × 11′9″

Total Area

57.1 sq. m. 615 sq. ft.

1605 点

Kitchen/Living/Dining Area

8.24m × 3.79m 27'1" × 12'5"

615 sq. ft.

Bedroom

4.67m × 3.54m 15'4" × 11'7"

Total Area

57.1 sq. m.

<u>1607</u>

Kitchen/Living/Dining Area

6.78m × 3.57m 22′3″ × 11′9″

Bedroom

4.52m × 2.73m 14′10″ × 9′0″

Total Area

53.3 sq. m. 574 sq. ft.

2 BEDROOM

1606

Kitchen/Living/Dining Area

8.33m × 5.04m 27'4" × 16'7"

Bedroom 1

4.92m × 2.75m 16'2" × 9'1"

Bedroom 2

3.62m × 2.17m 11′11″ × 7′1″

Total Area

62 sq. m. 667 sq. ft.

1608

Kitchen/Living/Dining Area

5.65m × 4.21m 18'6" × 13'10"

Bedroom 1

4.92m × 2.72m 16'2" × 8'11"

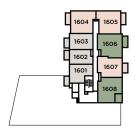
Bedroom 2

3.65m × 2.58m 12'0" × 8'6"

Total Area

61.6 sq. m. 663 sq. ft.





St - Store

رِّح - Wheelchair Adaptable





STUDIO

1701

Kitchen/Living/Dining Area
7.83m × 3.49m 25'8" × 11'8"

Bedroom

4.80m × 2.45m 15′9″ × 8′1″

Total Area

40.4 sq. m. 435 sq. ft.

1702

Kitchen/Living/Dining Area 7.83m × 2.58m 19'1" × 8'6"

Bedroom

4.75m × 2.21m 15′7″ × 7′3″

Total Area

37.2 sq. m. 400 sq. ft.

1703

Kitchen/Living/Dining Area 7.83m × 2.71m 25'8" × 8'11"

Bedroom

5.81m × 2.20m 19'1" × 7'3"

Total Area

40.2 sq. m. 433 sq. ft.

1 BEDROOM

1704 点

Kitchen/Living/Dining Area

8.24m × 3.99m 27'1" × 13'1"

Bedroom

4.67m × 3.57m 15′4″ × 11′9″

Total Area

57.1 sq. m. 615 sq. ft.

1705 点

Kitchen/Living/Dining Area

615 sq. ft.

8.24m × 3.99m 27'1" × 13'1"

Bedroom

4.67m × 3.54m 15'4" × 11'7"

Total Area

57.1 sq. m.

1707

Kitchen/Living/Dining Area

7.06m × 5.13m 23′2″ × 16′10″

Bedroom

4.75m × 2.73m 15′7″ × 9′0″

Total Area

53.3 sq. m. 574 sq. ft.

2 BEDROOM

1706

Kitchen/Living/Dining Area

8.33m × 5.04m 27'4" × 16'7"

Bedroom 1

4.92m × 2.75m 16'2" × 9'1"

Bedroom 2

3.62m × 2.17m 11′11″ × 7′1″

Total Area

62 sq. m. 667 sq. ft.

1708

Kitchen/Living/Dining Area

5.63m × 4.20m 18'6" × 13'10"

Bedroom 1

4.92m × 2.72m 16'2" × 8'11"

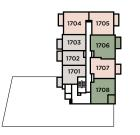
Bedroom 2

3.65m × 2.58m 12'0" × 8'6"

Total Area

61.6 sq. m. 663 sq. ft.

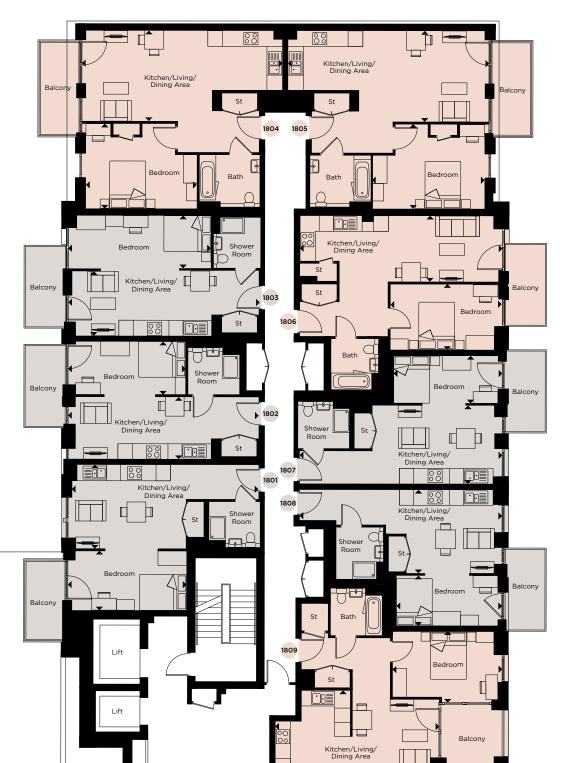




St - Store

رِّح - Wheelchair Adaptable





STUDIO

1801

Kitchen/Living/Dining Area
7.86m × 3.52m 25'10" × 11'7"

Bedroom

4.83m × 2.48m 15′10″ × 8′2″

Total Area

40.4 sq. m. 435 sq. ft.

1807

Kitchen/Living/Dining Area

5.14m × 3.30m 16′11″ × 10′10″

Bedroom

4.39m × 2.00m 14′5″ × 6′7″

Total Area

37.9 sq. m. 408 sq. ft.

1802

Kitchen/Living/Dining Area

7.86m × 2.61m 25′10″ × 8′7″

Bedroom

4.78m × 2.24m 15′9″ × 7′5″

Kitchen/Living/Dining Area

4.56m × 3.51m 15'0" × 11'6"

4.28m × 2.11m 14'1" × 6'11"

398 sq. ft.

Total Area

1808

Bedroom

Total Area

37 sq. m.

37.2 sq. m.

400 sq. ft.

<u>1803</u>

Kitchen/Living/Dining Area

7.86m × 2.74m 25′10″ × 9′0″

Bedroom

5.84m × 2.23m 19'2" × 7'4"

Total Area

40.2 sq. m. 433 sq. ft.

1 BEDROOM

1804 点

Kitchen/Living/Dining Area

8.27m × 3.82m 27'2" × 12'7"

Bedroom

4.70m × 3.60m 15′5″ × 11′10″

Total Area

57.1 sq. m. 615 sq. ft.

1806

Kitchen/Living/Dining Area

8.36m × 2.80m 27′5″ × 9′2″

Bedroom

4.55m × 2.75m 14′11″ × 9′0″

Total Area

51.3 sq. m. 552 sq. ft.

1805 点

Kitchen/Living/Dining Area

8.27m × 3.82m 27'2" × 12'7"

Bedroom

4.70m × 3.57m 15′5″ × 11′9″

Total Area

57.1 sq. m. 615 sq. ft.

1809

Kitchen/Living/Dining Area

6.78m × 3.45m 22'3" × 11'4"

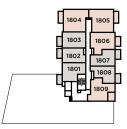
Bedroom

4.43m × 2.86m 14′7″ × 9′5″

Total Area

50.6 sq. m. 545 sq. ft.





St - Store

رِّح - Wheelchair Adaptable

STUDIO

1901

Kitchen/Living/Dining Area 7.83m × 3.49m 25'8" × 11'6"

Bedroom

4.80m × 2.45m 15′9″ × 8′1″

Total Area

40.4 sq. m. 435 sq. ft.

1905

Kitchen/Living/Dining Area

5.11m × 3.27m 16′9″ × 10′9″

Bedroom

4.36m × 1.97m 14'4" × 6'6"

Total Area

37.9 sq. m. 408 sq. ft.

1902

Kitchen/Living/Dining Area

7.68m × 2.58m 25′2″ × 6′6″

Bedroom

4.60m × 2.21m 15′1″ × 7′3″

Total Area

37.2 sq. m.

400 sq. ft.

1903

Kitchen/Living/Dining Area

9.30m × 3.02m 30′6″ × 9′11″

Bedroom

3.21m × 2.71m 10′7″ × 8′11″

Total Area

45.5 sq. m. 490 sq. ft.

1906

Kitchen/Living/Dining Area

4.48m × 3.48m 14′9″ × 11′5″

Bedroom

4.25m × 2.08m 13′11″ × 6′10″

Total Area

37 sq. m. 398 sq. ft.

1 BEDROOM

1904

Kitchen/Living/Dining Area

8.33m × 2.76m 27'4" × 9'1"

Bedroom

4.51m × 2.72m 14′10″ × 8′11″

Total Area

51.9 sq. m. 559 sq. ft.

1907

Kitchen/Living/Dining Area

6.75m × 3.26m 22'2" × 10'9"

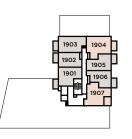
Bedroom

4.40m × 2.83m 14′5″ × 9′4″

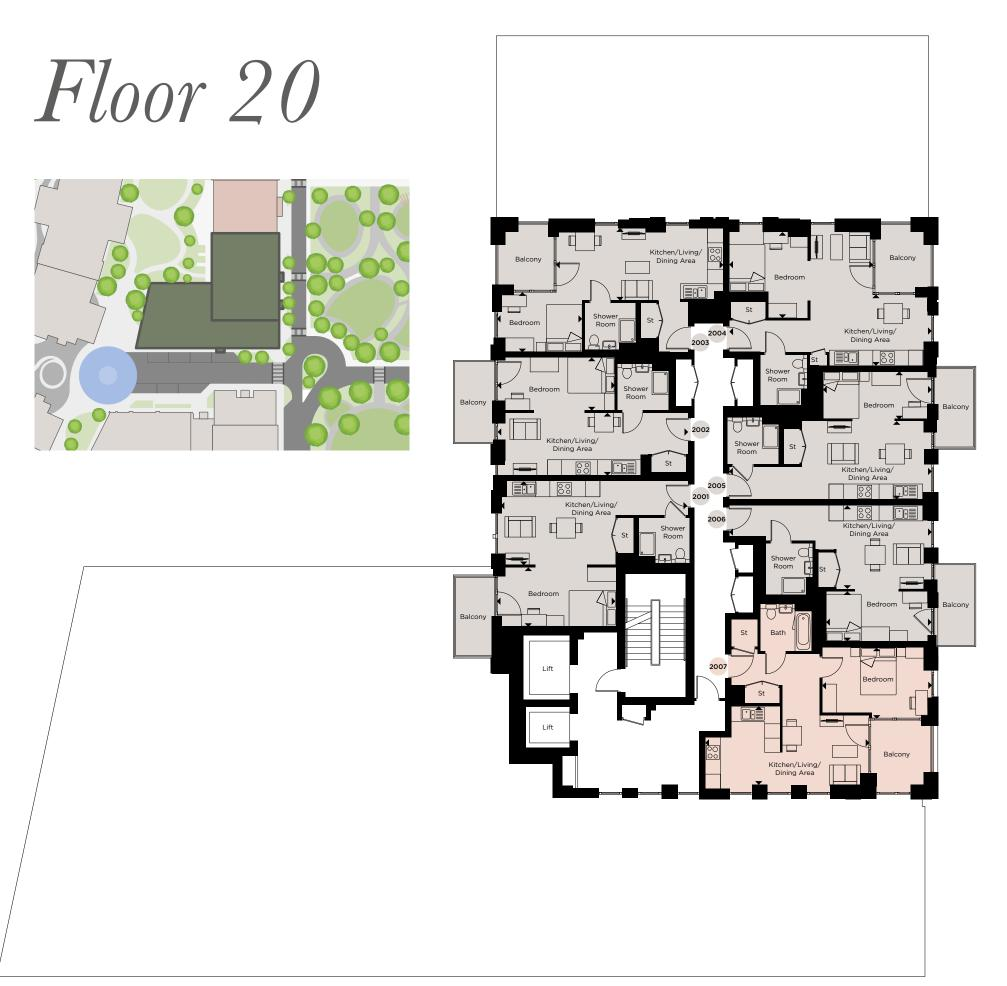
Total Area

50.6 sq. m. 545 sq. ft.





St - Store



STUDIO

2001

Kitchen/Living/Dining Area 7.83m × 3.49m 25'8" × 8'11"

Bedroom

4.80m × 2.45m 15′9″ × 8′1″

Total Area

40.4 sq. m. 435 sq. ft.

2004

Kitchen/Living/Dining Area

5.61m × 4.90m 18′5″ × 16′1″

Bedroom

3.58m × 3.31m 11′9″ × 10′10″

Total Area

44.4 sq. m. 478 sq. ft.

2002

Kitchen/Living/Dining Area 7.68m × 2.58m 25′2″ × 8′6″

Bedroom

4.60m × 2.21m 15′1″ × 7′3″

Total Area

2005

37.2 sq. m.

400 sq. ft.

Kitchen/Living/Dining Area

5.11m × 3.27m 16′9″ × 10′9″

408 sq. ft.

Bedroom

4.36m × 1.97m 14'4" × 6'6"

Total Area

37.9 sq. m.

2003

Kitchen/Living/Dining Area 6.89m × 3.02m 22'7" × 7'3"

Bedroom

3.38m × 2.37m 11′1″ × 7′9″

Total Area

38.5 sq. m. 414 sq. ft.

2006

Kitchen/Living/Dining Area

4.48m × 3.48m 14′9″ × 11′5″

Bedroom

4.25m × 2.08m 13′11″ × 6′10″

Total Area

37 sq. m. 398 sq. ft.

1 BEDROOM

2007

Kitchen/Living/Dining Area

6.75m × 3.26m 22'2" × 10'9"

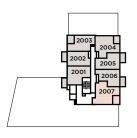
Bedroom

4.40m × 2.83m 14′5″ × 9′4″

Total Area

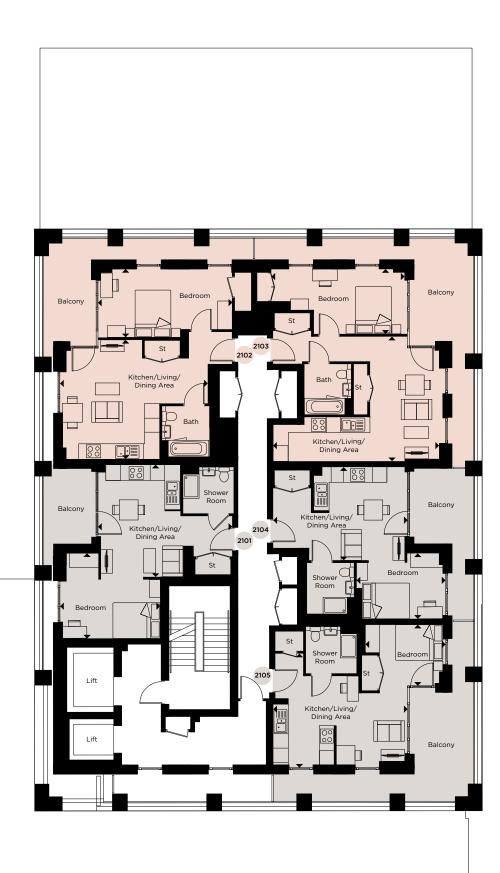
50.6 sq. m. 545 sq. ft.





St - Store





STUDIO

2101

Kitchen/Living/Dining Area

4.68m × 3.32m 15′4″ × 10′11″

Bedroom

4.07m × 3.53m 13′4″ × 11′7″

Total Area

38.7 sq. m. 417 sq. ft.

2104

Kitchen/Living/Dining Area

3.90m × 3.80m 12′10″ × 11′7″

398 sq. ft.

Bedroom

3.60m × 2.75m 11′10″ × 9′1″

Total Area

37 sq. m.

2105

Kitchen/Living/Dining Area 5.53m × 3.70m 18'2" × 12'2"

Bedroom

3.23m × 2.42m 10′7″ × 7′11″

Total Area

37 sq. m. 398 sq. ft.

1 BEDROOM

2102

Kitchen/Living/Dining Area

5.00m × 4.06m 16′5″ × 13′4″

Bedroom

5.50m × 2.85m 18'1" × 9'4"

Total Area

52.1 sq. m. 561 sq. ft.

2103

Kitchen/Living/Dining Area

7.12m × 5.22m 23'4" × 17'2"

Bedroom

6.30m × 2.72m 20'8" × 8'11"

Total Area

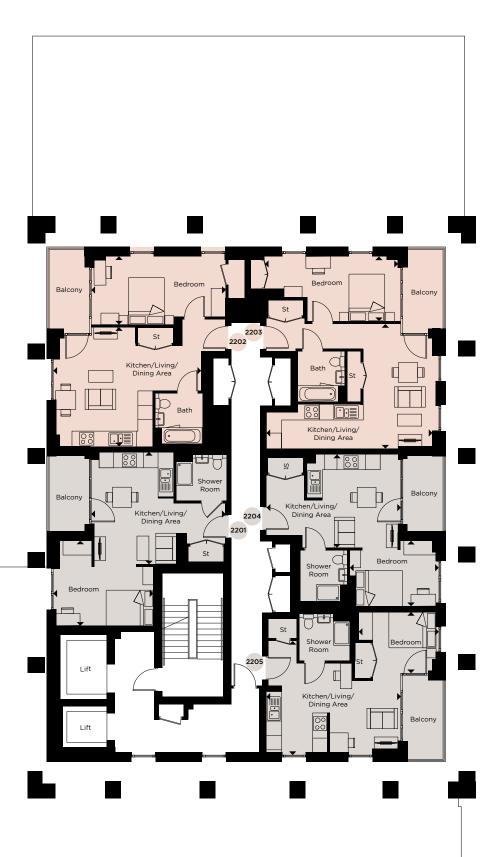
50.6 sq. m. 545 sq. ft.





St - Store





STUDIO

2201

Kitchen/Living/Dining Area

4.68m × 3.85m 15′4″ × 12′8″

Bedroom

4.03m × 3.53m 13′3″ × 11′7″

Total Area

38.7 sq. m. 417 sq. ft.

2204

Kitchen/Living/Dining Area

3.90m × 3.80m 12′10″ × 12′6″

398 sq. ft.

Bedroom

3.60m × 2.72m 12′10″ × 8′11″

Total Area

37 sq. m.

2205

Kitchen/Living/Dining Area 5.44m × 3.70m 17'10" × 12'2"

Bedroom

2.62m × 2.42m 8'7" × 7'11"

Total Area

37 sq. m. 398 sq. ft.

1 BEDROOM

2202

Kitchen/Living/Dining Area

5.00m × 4.06m 16'5" × 13'4"

Bedroom

5.50m × 2.85m 18′1″ × 9′4″

Total Area

52.1 sq. m. 561 sq. ft.

2203

Kitchen/Living/Dining Area

7.12m × 5.22m 23′5″ × 17′2″

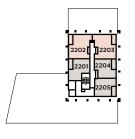
Bedroom

6.18m × 2.73m 20'4" × 8'11"

Total Area

50.6 sq. m. 545 sq. ft.





St - Store

The floorplans provided are intended to only give a general indication of the proposed floor layout and are not drawn to scale. Measurements are given to the widest point, are approximate and given as a guide only. Unless specifically incorporated in writing into the sales contract the specification is not intended to form part of any contract or warranty.

38

3 9

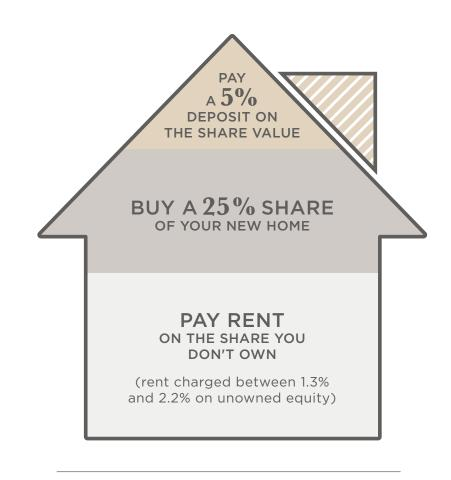
THE ACER APARTMENTS
WHITE CITY LIVING

YOUR STEP ONTO
THE PROPERTY
LADDER WITH

Shared Ownership

This home ownership scheme allows you to buy an initial share in your home and rent the remaining share. Over time, you can then buy more shares in your home until you own the full 100%.

How Shared Ownership Works



EXAMPLE BREAKDOWN OF A STUDIO APARTMENT



Q: How does Shared Ownership work?

The Shared Ownership scheme is simple. You buy an initial share of between 25% and 75% of the home's full value and pay a subsidised rent on the remainder. You may purchase further shares (up to 100%) as your circumstances change, should you choose to.

Q: Do I need to live or work in the area?

Priority will be given to people who live or work in the London Borough of Hammersmith and Fulham for a period following release.

Thereafter you do not need to live or work in the Borough to be able to purchase a home.

Q: How do I know what percentage I can purchase?

You can purchase any share from 25% to 75% of the initial purchase price. You will be asked to speak to a mortgage broker to assess what share you can buy that is both affordable and sustainable.

Q: Will I need a deposit?

Yes, you still need a deposit, but only on the percentage of the property you are buying. Mortgage deposits can often be from 5% of the share value.

Q: Is it cheaper than renting?

Shared Ownership can be cheaper than renting privately as the mortgage cost and low rent usually add up to less than the equivalent rental payments to a landlord.

Q: What if I already have a home?

If you already own a property you would need to have confirmed the sale of your home when you apply to buy via Shared Ownership. Your application would be assessed based on your housing need for you to be considered for Shared Ownership.

Q: Can I buy a property on my own?

You can also use Shared Ownership to buy alone or with another person as long as your joint incomes don't exceed the maximum earnings bracket.

Q: How is the rent calculated?

On the share you don't own, we charge a rent of between 1.3% and 2.2%, depending on which apartment you choose. Our Sales Consultant and your mortgage broker can give you further details based on your specific circumstances.

YOU BOUGHT:

25%

SHARE OF YOUR NEW HOME

YOUR DEPOSIT:

5%

DEPOSIT ON THE SHARE VALUE

Q: Can I buy additional shares in the property?

Yes, you can. This is known as "staircasing". When you buy more shares in your home, your home is revalued and you buy the shares at the current market value, at the time you are buying the shares. You can staircase up to 100%.

Q: Can I rent out my property?

You cannot grant an assured shorthold tenancy on a Shared Ownership property. If you want to get a lodger you can, however, you need to be able to afford to purchase the home without any assistance.

Q: Will I have to pay Stamp Duty?

When you buy a share in one of our homes you will have to pay a Stamp Duty Land Tax (SDLT). We advise you consult your Solicitor as to the amount payable at the point of your legal completion.

There are two ways to pay on a newly built (new Lease) property. Making a one-off payment based on the total market value of the property or paying any SDLT due in stages. If you decide to make a one-off payment upfront this is known as making a "market value election". If you choose to pay SDLT in stages then you pay SDLT on the initial purchase amount. Should you choose to pay SDLT in stages, you will not have to make any further payments until you own more than an 80% share of the property.

Q: What if I want to sell my property?

When you want to sell your Shared Ownership home, Legal & General Affordable Homes has a time period specified within your lease to offer the property to another eligible shared owner. If we are unable to source a suitable purchaser in this time, you can put the property on the open market.

Q: How will I pay my rent?

Legal & General has appointed a Management Provider, Optivo, to manage your rental account and will collect the rent on our behalf. They will be in touch with more information nearer the time of completion.

Q: Who will manage my property and the communal areas of the building?

Our Management Provider, Optivo, will manage your property. They are your first point of contact for any queries about your home. They will collect rent and service charges, and help you if you want to staircase or sell. They will also oversee the work of Rendall & Rittner, who have been appointed by Berkeley Homes to carry out the management and maintenance of the building and communal areas, on behalf of all White City Living residents.

Q: What is the length of the lease?

The lease is for 250 years.

Q: Can I decorate and make improvements to my home?

Yes, you don't need our permission for decorating or simple repairs, however, you would need to get permission for larger works to ensure it does not affect the structure of the building.

Get in touch

Contact our sales team

T: 020 3925 9050 landgah.com/acer-apartments

Our friendly sales team will be able to assist you in selecting and reserving your new home.



ABOUT US

There is a shortage of affordable housing in the UK, especially in places where people prefer to live. The high level of deposit required to buy a home outright means many people can't afford to access a new home and are stuck renting.

Legal & General Affordable Homes was created to make a real difference to the number of affordable homes available in England. Our purpose is to increase the supply of affordable housing by investing long-term institutional capital to build more affordable homes for those that need them.

We are a subsidiary of Legal & General Capital who invest in key sectors where there has previously been a shortage of investment and innovation. Our sister companies, such as CALA Homes and Legal & General Modular Homes are testament to the commitment Legal & General are making to housing provision, innovation and environmental sustainability in the UK.

We look forward to welcoming you as a Legal & General customer and helping you build your future at The Acer Apartments.



We aim to bring you the best possible experience in every aspect of your new home. That's in location, design, specification, environment and, above all, value.

2

Customer Service

We're committed to providing first-class customer service, from the moment you first speak with us to when you open the door of your new home in one of our developments.

3

Sustainability

We work to minimise the environmental impact of what we do.

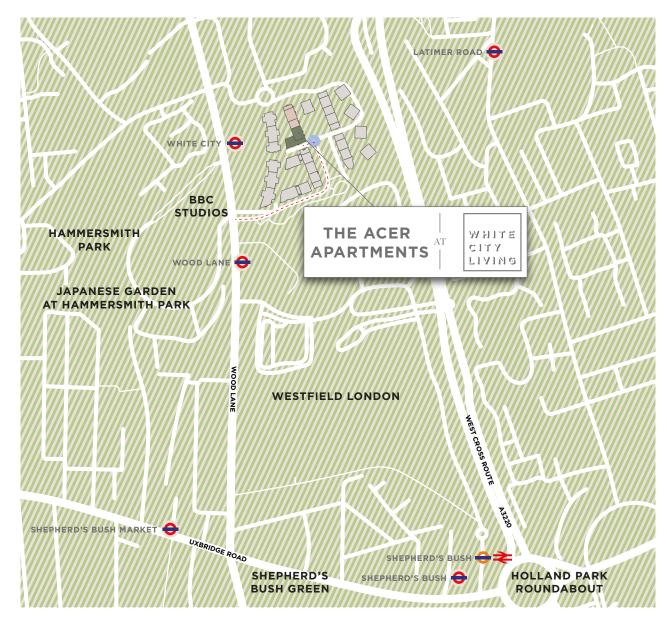
That means reducing carbon emissions, using renewable materials and following sustainable design and building processes.

How to find us


We are located on Fountain Park Way, which is a 2-minute walk from White City or Wood Lane tube stations along Wood Lane. The Acer Apartments at White City Living

T: 020 3925 9050

landgah.com/acer-apartments



Legal & General Affordable Homes terms and conditions apply. All content within this document is indicative only. Legal & General Affordable Homes reserves the right to make any changes at any time. Please speak to a member of our Sales Team for up-to-date information when reserving your new home. Information is correct at the time of going to broadcast. Maps not to scale. Journey times are taken from google.co.uk/maps and tfl.gov.uk and are approximate only. Distances are taken from google.co.uk/maps and are approximate only. Shared Ownership – Terms and conditions apply. This scheme is subject to status and fitting criteria. Minimum and maximum share values will apply and rent is payable on the unsold share. April 2022.



THE ACER APARTMENTS



The Acer Apartments, 54 Wood Lane, London W12 7RQ
Tel: 020 3925 9050
landgah.com/acer-apartments





