#### Albion Yard

REDHILL, SURREY

A collection of beautiful 1 & 2 bedroom apartments available with Shared Ownership

A home of your own



#### Contents

Welcome to Albion Yard	3
Living at Albion Yard	4
Local area	6
Site plan	10
Floor plans	11
Specification	20
Shared Ownership explained	22
A guide to owning your own home	24
About Legal & General Affordable Homes	26



### Welcome to Albion Yard

With London in one direction and Brighton the other, the town of Redhill is perfectly located for work and play.

Now you can be part of this thriving Surrey community living in an affordable home in the stunning new residential development at Albion Yard.

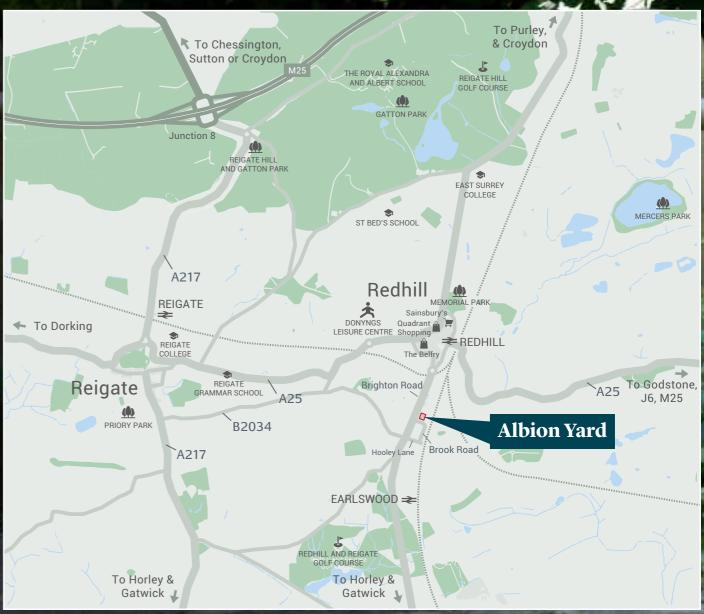
Everything you need is on hand. There's a local convenience store, supermarkets and shops, a flourishing outdoor market, a train station, gym, pubs and even an airfield. You'll also have a doctors' surgery within easy reach and there's a hospital just out of town. You'll be surrounded by countryside in all directions, including an Area of Outstanding Natural Beauty, while enjoying the benefits of living in a stylish, modern apartment equipped with all you need, whether you're working from home or commuting to London.

Legal & General Affordable Homes is offering a unique opportunity to live at Albion Yard through Shared Ownership. Thanks to this scheme, you can get on the property ladder with a lower deposit than is required to buy outright or with other buying schemes.




#### Options in every direction Redhill is a small town that's big enough to provide you with just what you need. The Belfry Shopping Centre has everything from fashion and fragrance to food and drink. There's a local theatre and cinema. The Donyngs Leisure Centre offers fitness classes, a gym and squash courts. You'll also have an excellent choice of restaurants, takeaways, cafés and pubs nearby. This is a part of the world with much to explore and the Surrey Hills are great to visit any season of the year. Follow the walking paths and cycle trails over rolling uplands, beside charming ponds, past historic castles and then stop for a moment to admire the fabulous views across the weald. Reigate Caves is a great day out. So is Gatton Park with its historic garden. Or take a stroll around Buckland Park Lake, followed by a leisurely lunch in the Reverie. Living so close to the Brighton Road it's easy to get to the South Coast for the day, whether you fancy exploring the Lanes at Brighton, taking in the view from the pier at Eastbourne or immersing yourself in all the action at Goodwood. Or head up to London and enjoy a night out on the town, with plenty of time to catch the last train home.

# Getout and explore









## You're connected to everything that matters

From Redhill station you can be in London Victoria in under 40 minutes. There are also direct services to London Bridge and Blackfriars, as well as destinations beyond London and across Surrey.

The A23, M23 and M25 are all within easy reach, giving you quick access to the national motorway network. Gatwick is handy for when you're travelling further afield and Heathrow is also a straightforward journey with motorway almost door to door. The nearby M25 connects you with the Channel Tunnel (via the M20) and ferry services from Portsmouth and Southampton (via the M3).

Yet maybe the best form of transport is to get on your bike and head for the Surrey Hills where you can follow the breathtakingly beautiful, tree lined cycle routes made famous by the 2012 games.



By Car

Gatton Park 3.2 miles

Buckland Park Lake 3.8 miles

Reigate Hill Golf Course 3.9 miles

Gatwick Airport 6.3 miles

Dorking 9 miles

Ikea Croydon 12.1 miles

Brighton 34 miles



By Train

From Redhill Station

Gatwick Airport 8 mins

East Croydon 16 mins

Tonbridge 30 mins

London Blackfriars 37 mins

London Victoria 38 mins

St Pancras International 46 mins

Brighton 48 mins



By Foot

Spar Supermaket 0.1 miles

The Marquis of Granby 0.2 miles

Woodlands Doctor Surgery 0.3 miles

Quadrant Shopping Centre 0.5 miles

Belfry Shopping Centre 0.5 miles

Redhill Train Station 0.6 miles

Sainsbury's Supermarket 0.7 miles

#### Site Plan





CS - Cycle Store

P - Allocated Parking

Layout is indicative only and subject to change by the developer [and subject to detailed design]. Parking positions to be confirmed. The developer reserves the right to alter the layout, building style, landscaping and specification at anytime.

#### Plot Locator



North Elevation







11

First Floor

#### One Bedroom Apartments

Plot Nos. 10 & 26





#### One Bedroom Apartments

Plot Nos. 11 & 27



West Elevation



#### Key

FF - FRIDGE/FREEZER DW - DISHWASHER WD - WASHER DRYER ST - STORE W - WARDROBE HIU - HEAT INTERFACE UNIT

 Dimensions
 TOTAL AREA: 51.9 SQ M
 558.6 SQ FT

 Length
 Width
 Length
 Width

 Living/Dining/Kitchen
 7.10m x 3.69m
 23' 4" x 12' 1"

 Bedroom 1
 3.96m x 3.47m
 13' 0" x 11' 5"



Whilst every effort has been made to ensure that the information contained in this brochure is correct, it is designed specifically as a guide.

The floorplans shown are for approximate measurements only. Exact layouts, dimensions, entrance and position of windows and doors may vary between plots. All measurements may vary within a tolerance of 5%. Furniture, kitchen and electrical layouts are indicative only and subject to change, please ask a Sales Consultant for further information. Computer generated image are for illustrative purposes only, plot specific elevations may vary.

#### Key

FF - FRIDGE/FREEZER DW - DISHWASHER WD - WASHER DRYER ST - STORE W - WARDROBE HIU - HEAT INTERFACE UNIT

 Dimensions
 TOTAL AREA: 50.6 SQ M
 544.6 SQ FT

 Length
 Width
 Length
 Width

 Living / Dining / Kitchen
 7.78m x 2.79m
 25′ 6" x 9′ 2"

 Bedroom 1
 4.64m x 3.46m
 15′ 3" x 11′ 4"



Whilst every effort has been made to ensure that the information contained in this brochure is correct, it is designed specifically as a guide.

The floorplans shown are for approximate measurements only. Exact layouts, dimensions, entrance and position of windows and doors may vary between plots. All measurements may vary within a tolerance of 5%. Furniture, kitchen and electrical layouts are indicative only and subject to change, please ask a Sales Consultant for further information. Computer generated image are for illustrative purposes only, plot specific elevations may vary.

#### One Bedroom Apartments

Plot Nos. 16 & 32





#### One Bedroom Apartment

Plot No 7



South Elevation



#### Key

FF - FRIDGE/FREEZER DW - DISHWASHER WD - WASHER DRYER ST - STORE W - WARDROBE

Dimensions TOTAL AREA: 51.5 SQ M 554.3 SQ FT

 Living/Dining/Kitchen
 Vidth
 Length
 Width

 Bedroom 1
 4.01m x 3.47m
 13' 2" x 11' 5"



Whilst every effort has been made to ensure that the information contained in this brochure is correct, it is designed specifically as a guide.

The floorplans shown are for approximate measurements only. Exact layouts, dimensions, entrance and position of windows and doors may vary between plots. All measurements may vary within a tolerance of 5%. Furniture, kitchen and electrical layouts are indicative only and subject to change, please ask a Sales Consultant for further information. Computer generated image are for illustrative purposes only, plot specific elevations may vary.

#### Key

FF - FRIDGE/FREEZER DW - DISHWASHER WD - WASHER DRYER ST - STORE W - WARDROBE

 Dimensions
 TOTAL AREA: 49.4 SQ M
 531.7 SQ FT

 Length
 Width
 Length
 Width

 Living/Dining/Kitchen
 5.25m x 4.81m
 17' 3" x 15' 9"

 Bedroom 1
 4.58m x 4.34m
 15' 0" x 14' 3"



Whilst every effort has been made to ensure that the information contained in this brochure is correct, it is designed specifically as a guide.

The floorplans shown are for approximate measurements only. Exact layouts, dimensions, entrance and position of windows and doors may vary between plots. All measurements may vary within a tolerance of 5%. Furniture, kitchen and electrical layouts are indicative only and subject to change, please ask a Sales Consultant for further information. Computer generated image are for illustrative purposes only, plot specific elevations may vary.

#### One Bedroom Apartment

#### Plot No 4



South Elevation



#### Key

FF - FRIDGE/FREEZER DW - DISHWASHER WD - WASHER DRYER ST - STORE W - WARDROBE HIU - HEAT INTERFACE UNIT

Dimensions TOTAL AREA: 52.6 SQ M 566 SQ FT

Living / Dining / Kitchen 6.34m x 4.78m 20' 10" x 15' 8"

Bedroom 1 3.71m x 3.10m 12' 2" x 10' 2"



Whilst every effort has been made to ensure that the information contained in this brochure is correct, it is designed specifically as a guide.

The floorplans shown are for approximate measurements only. Exact layouts, dimensions, entrance and position of windows and doors may vary between plots. All measurements may vary within a tolerance of 5%. Furniture, kitchen and electrical layouts are indicative only and subject to change, please ask a Sales Consultant for further information. Computer generated image are for illustrative purposes only, plot specific elevations may vary.

#### Two Bedroom Apartment

#### Plot No 8



North Elevation



#### Key

FF - FRIDGE/FREEZER DW - DISHWASHER WD - WASHER DRYER ST - STORE W - WARDROBE HIU - HEAT INTERFACE UNIT

#### Dimensions TOTAL AREA: 70.4 SQ M 757.7 SQ FT

	Length	Width	Length	Width
Living/Dining/Kitchen	6.86m	x 3.88m	22' 6" x	12' 9"
Bedroom 1	5.25m	x 3.65m	17′ 3″ x	12' 0"
Bedroom 2	5.44m	x 2.65m	17' 10"	x 8' 8"



Whilst every effort has been made to ensure that the information contained in this brochure is correct, it is designed specifically as a guide.

The floorplans shown are for approximate measurements only. Exact layouts, dimensions, entrance and position of windows and doors may vary between plots. All measurements may vary within a tolerance of 5%. Furniture, kitchen and electrical layouts are indicative only and subject to change, please ask a Sales Consultant for further information. Computer generated image are for illustrative purposes only, plot specific elevations may vary.

#### Two Bedroom Apartments

Plot Nos. 9, 25 & 41



North Elevation



Key

FF - FRIDGE/FREEZER DW - DISHWASHER WD - WASHER DRYER ST - STORE W - WARDROBE HIU - HEAT INTERFACE UNIT

Dimensions TOTA	AL AREA: 73.1 SQ M	786.8 SQ FT
	Length Width	Length Width
Living/Dining/Kitchen	7.23m x 4.20m	23' 9" x 13' 9"
Bedroom 1	5.38m x 3.08m	17' 8" x 10' 1"
Bedroom 2	3.99m x 2.52m	13' 1" x 8' 3"



Whilst every effort has been made to ensure that the information contained in this brochure is correct, it is designed specifically as a guide.

The floorplans shown are for approximate measurements only. Exact layouts, dimensions, entrance and position of windows and doors may vary between plots. All measurements may vary within a tolerance of 5%. Furniture, kitchen and electrical layouts are indicative only and subject to change, please ask a Sales Consultant for further information. Computer generated image are for illustrative purposes only, plot specific elevations may vary.



#### Specification

#### Internal Design

- Internal Premdor feature doors painted white with chrome ironmongery
- Fitted wardrobe to principal bedroom
- White matt emulsion painted walls and ceilings with white satin finish skirtings and architraves
- Wood effect Amtico flooring to hallways, kitchen, living room and dining areas with carpets to bedrooms
- High efficiency, Secured by Design grey aluminium double-glazed windows and doors with multi- point locking system
- Video entry system
- Zanussi washer/dryer to either the kitchen or hallway cupboard depending on layout
- Heat detecting fire sprinkler system
- · Lift to all floors

#### Kitchen

- Individually designed, handle-less contemporary kitchens with integrated bins
- Fully integrated Zanussi appliances including single oven, microwave, ceramic hob, dishwasher, fridge/ freezer, Elica integrated cooker hood
- Laminate worktop with splashback to hob
- Caple stainless steel sink with Caple chrome single lever mixer tap
- · LED lighting to underside of wall units

#### Bathroom & En-suite

- White ceramic back to wall WC with soft close seat and concealed cistern
- White ceramic basin and vanity unit with chrome monobloc tap
- Chrome towel rail
- Porcelain wall tiling to shower area and splashback
- Kaldewei steel bath with chrome mixer taps
- · Chrome three mode shower mixer
- Fixed wall mounted shower head with separate handheld wand
- · Mirror and shaver socket



#### External

- Balconies to selected plots
- Parking to 2 bedroom apartments with bays prepared for Electric Vehicle charging\*

#### Communal

- Heated communal hallways and staircases
- Heckmondwicke Supercord carpet to communal floors
- · External bicycle racks in undercroft area
- Solar panels to main roof linked to reserve feed communal meter

#### Guarantee

• Premier 10 year comprehensive building warranty

We take every care to ensure that the correct information is provided. The company employs a policy of continuous improvement and reserves the right to alter or amend the specification at any time and is subject to change. Details are correct at the time of going to print.

\*Ready for activation by homeowner, connection fee may apply with simple monthly billing.



#### Shared Ownership Explained

#### Your essential guide to all things Shared Ownership with Legal & General

Shared Ownership could be your step onto the property ladder. This home ownership scheme allows you to buy a share in your home and rent the remaining share. Over time, you can buy more shares in your home until you own the full 100%.

#### How does Shared Ownership work?

The Shared Ownership scheme is simple, you buy an initial share of 25% (depending on the development) of the home's full value and pay a subsidised rent on the remainder. You may purchase further shares (up to 100%) as your circumstances change.

Your annual rent is charged at 2.75% of the residual value of your home, which is reviewed annually each April. This is capped at RPI (Retail Price Index) from September of the previous year + 0.5%.

#### Am I eligible for Shared Ownership?

If you earn or have a household income up to a maximum of £80,000 (or £90,000 in London) per annum, you could be eligible. You can also use Shared Ownership to buy alone or with another person as long as your joint incomes don't exceed the maximum earnings bracket.

Some developments have eligibility or prioritisation requirements around where you live and/or work. Please speak to our Sales Consultant for further information.

#### What other charges will be payable?

Your home will be subject to a management fee - this is a fee payable monthly to cover the administrative costs of Legal & General Affordable Homes and our Management Provider. All homes pay a Service Charge which contributes to the maintenance of the building and communal areas, lifts, cleaning, electricity, buildings insurance etc. Full details of the breakdown of these fees is available.

#### Can I buy additional shares in the property?

Yes you can. This is known as 'staircasing'. When you buy more shares in your home, your home is re-valued and you buy shares at the current market value, at the time you are buying the shares. You can staircase up to 100% ownership.

#### Is it cheaper than renting?

Shared Ownership can be cheaper than renting privately as the mortgage cost and low rent usually add up to less than the equivalent rental payments to a landlord.

#### What if I already have a home?

If you already own a property you would need to have confirmed the sale of your home when you apply to buy via Shared Ownership.

Your application would be assessed based on your housing need for you to be considered for Shared Ownership.

#### Will I need a deposit?

Yes you still need a deposit, but only on the percentage of the property you are buying. Mortgage deposits are typically 5% or 10% of the share value.

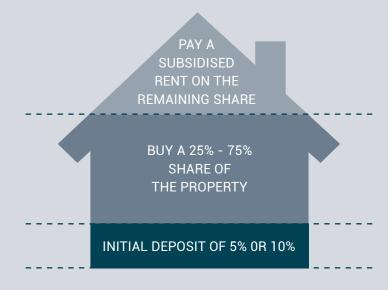
For more frequently answered questions go to **www.landgah.com/faq** 

#### We're here to help

If you're interested in viewing or applying for a property, or if you simply have some more questions around Shared Ownership, visit <a href="https://www.landgah.com">www.landgah.com</a>

# Smoot/Move moathMave

#### Breakdown example of a new home at Albion Yard



For a full breakdown of costs, please speak to one of our Sales Consultants.

#### Buying more shares



When you buy more shares in your home, your home is re-valued and you buy the shares at the current market value, at the time you are buying the shares. You can staircase up to 100% ownership.

23

### A step by step guide to owning your own home

Find a Legal & General Shared Ownership property you'd like to buy and follow our step by step guide to turn your home-buying dreams into reality.



# UDUN 26

# People come first. It's been the Legal & General way for almost 200 years.

Legal & General began in a coffee house on London's Chancery Lane back in 1836. Almost 200 years later we are investing in new homes for all ages, social groups and housing tenures.

The shortage of housing in the UK, and high deposits required to buy a property outright, mean many people can't afford a new home. Our mission is to better people's lives by offering opportunities to those who need a helping hand. Whether it's a first-time buyer, young couple or growing family, it's important that everyone has a safe and secure space to call their own.

Our mission is to become the leading private affordable housing provider in the UK and to make a positive difference to the affordable housing sector. As a company, we have never stopped moving forward, but our position of being a byword for reliability, integrity and trust, is one we will never move from. That's why our key principles underpin everything we do:



Quality We aim to bring you the best possible experience in every aspect of your new home. That's in location, design, finishes, environment and, above all, value.



Customer Service We're committed to providing first-class customer service, from the moment you arrive to when you open the door of your new home.



Sustainability We work to minimise the environmental impact of what we do. That means reducing carbon emissions, using renewable materials and following sustainable design and building processes.

#### Albion Yard

BROOK ROAD, REDHILL, SURREY RH1 6QS

Call to book an appointment







We take every care to ensure that the correct information is given. We hope you find it useful, however complete accuracy is not guaranteed and the information is expressly excluded from any contract. The floor plans provided are intended to only give a general indication of the proposed floor layout and are not drawn to scale. Measurements are given to the widest point, are approximate and are given as a guide only. All measures and areas may vary within a tolerance of 5%. Do not use these measurements for appliance spaces or items of furniture. Kitchen, utility layouts and bathroom may differ to build. Unless specifically incorporated in writing into the sales contract the specification is not intended to form part of any contract or warranty. We would like to point out that the computer-generated images, floor plans, sizes, specification and any other layouts are for guidance only. LGAH-AY-V100124.