#### 1, 2 & 3 Bedroom Apartments





## Contents

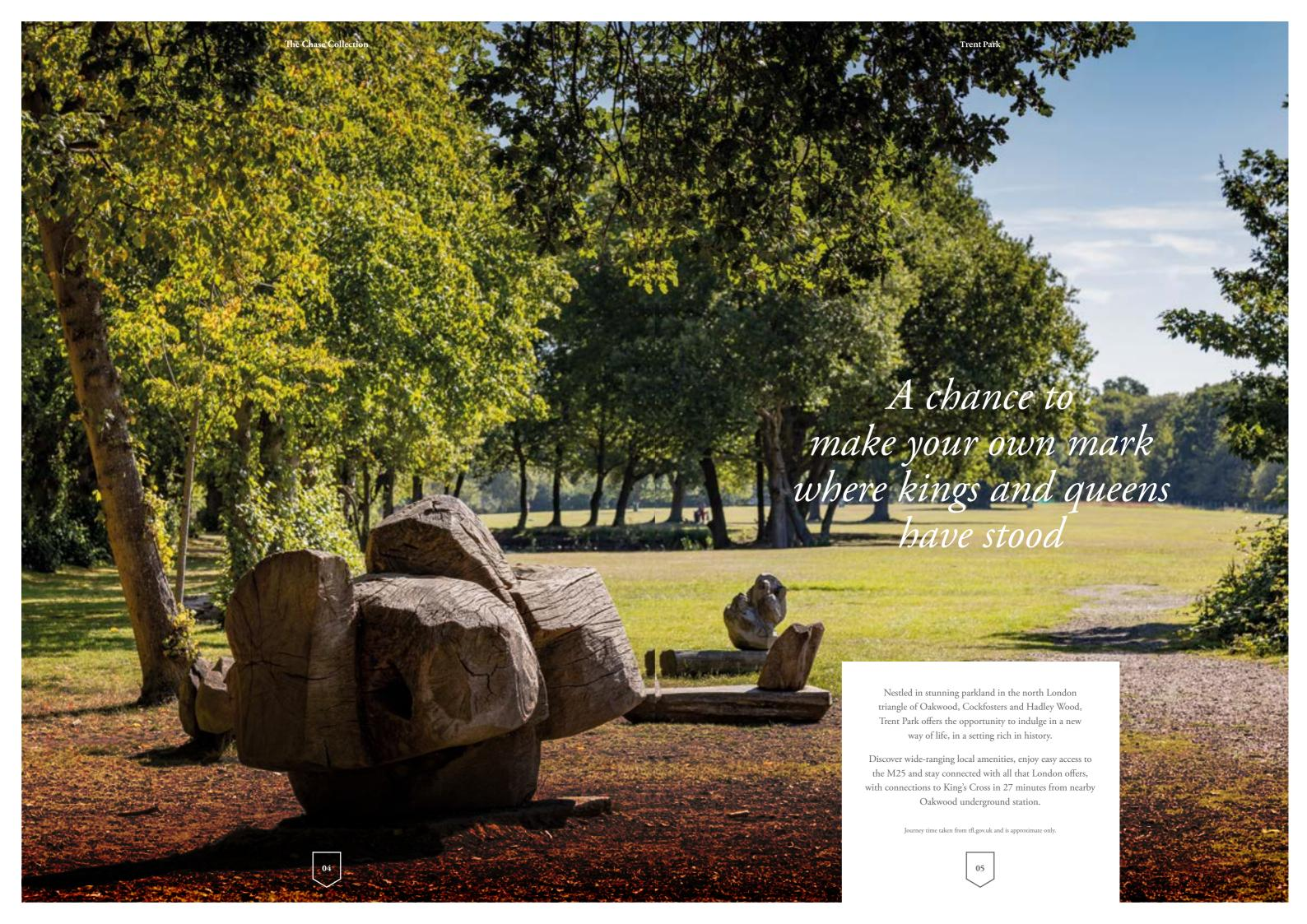
Start a new chapter at Trent Park	03
The history of Trent Park	08
Transport connections	13
Discover the local area	14
Schools and nurseries	16
Getting to know your surroundings	18
Specification – it's all in the details	27
Bevan House	29
Barnham House	39
Milner House	49
Shared Ownership explained	50
The Legal & General promise	60



## Start a new chapter of history at Trent Park

Once a royal hunting ground, the 413 acres of north London parkland that makes up Trent Park today offers even richer rewards for those who seek them out. You'll be able to choose from a range of beautiful one, two and three bedroom apartments which together form part of this impressive development built by Berkeley Homes.

Legal & General Affordable Homes is offering a unique opportunity to purchase an apartment here through Shared Ownership. Thanks to this scheme, you can own your home in Trent Park with a lower deposit than is required to buy outright or with other buying schemes, giving you a chance to achieve more than you imagined possible.





# A place which has seen and heard so many tales

## The changing landscape of Trent Park

The area was first established in 1136 by Geoffrey de Mandeville, 1st Earl of Essex. He is believed to have lived in a manor house at Camlet Moat, set within the grounds.

The earl devised a boundary around Enfield Wood and converted it into a fabled hunting park frequented by monarchs such as Henry VIII, Elizabeth I, James I and Charles I.

Its hunting heritage led to the area being known as Enfield Chase. Today, it's called Trent Park, but the original title lives on in the name of a nearby railway station.



The crest of Geoffrey de Mandeville © 2020 R.S. Nourse



A historic map of The Enfield Chase



Secret listeners in Trent House during World War II



British military intelligence officers of World War II, 1943.

#### The World War II listening post

During the war, Trent House was requisitioned by the War Office and used as a Prisoner of War camp for captured German Generals. But unknown to them, it had a hidden purpose.

Secret listeners in the house's basement as well as bugged objects and hidden microphones were used to record their conversations and provide intelligence into Nazi battle plans, submarines and even their atomic bomb research.

The listening project was the brainchild of Lieutenant Colonel Thomas Kendrick, who worked for MI19, part of military intelligence.

Perhaps his greatest coup was when one loose-tongued general let slip about his visit to a Nazi secret weapons establishment. This is where the infamous VI doodlebugs and V2 rockets were developed. Because of what had been learned by the eavesdroppers at Trent Park, the area was heavily bombed, greatly delaying the introduction of these deadly weapons and saving many lives.

The Chase Collection Trent Park






# It's time to create your own history

With Shared Ownership, you have the opportunity to start a new chapter in this serene parkland setting that has witnessed so much over the years.

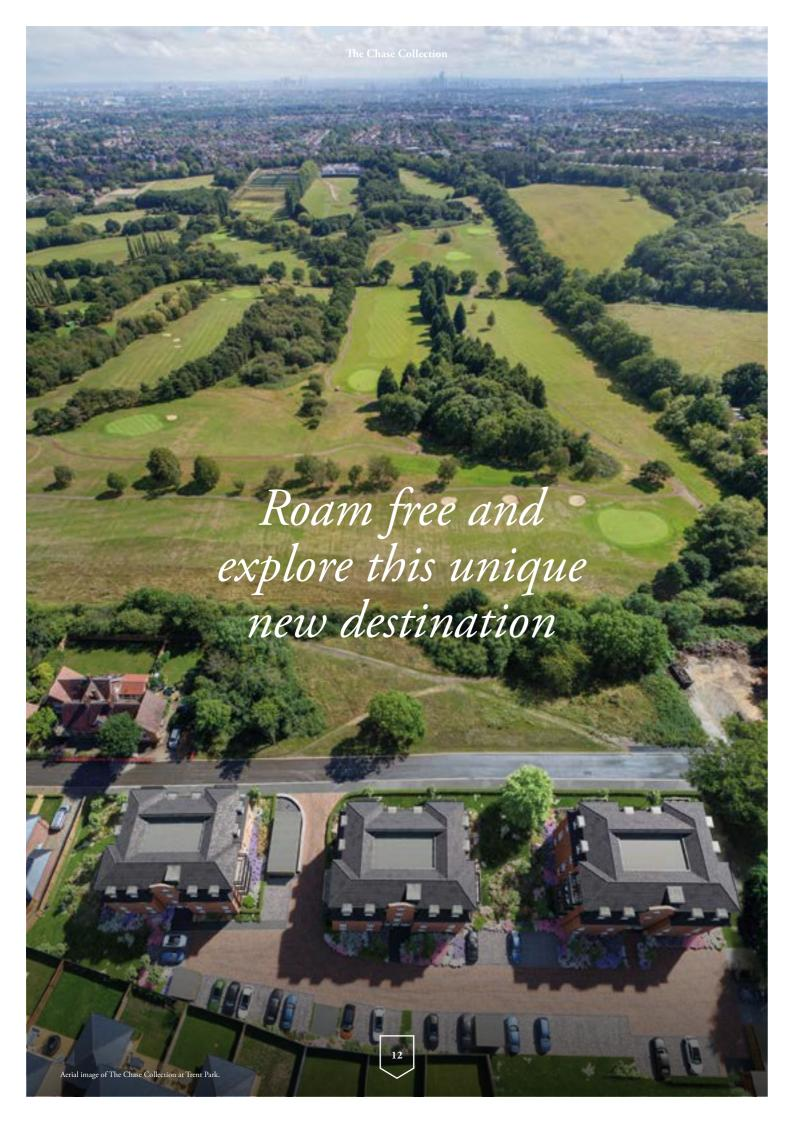
Nature is all around you, yet so much more is on your doorstep. From sport and leisure facilities to shopping and dining opportunities, plus tube stations and motorways are within easy reach.



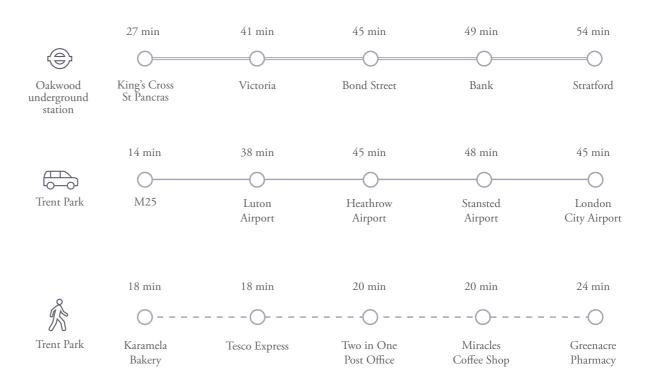




11

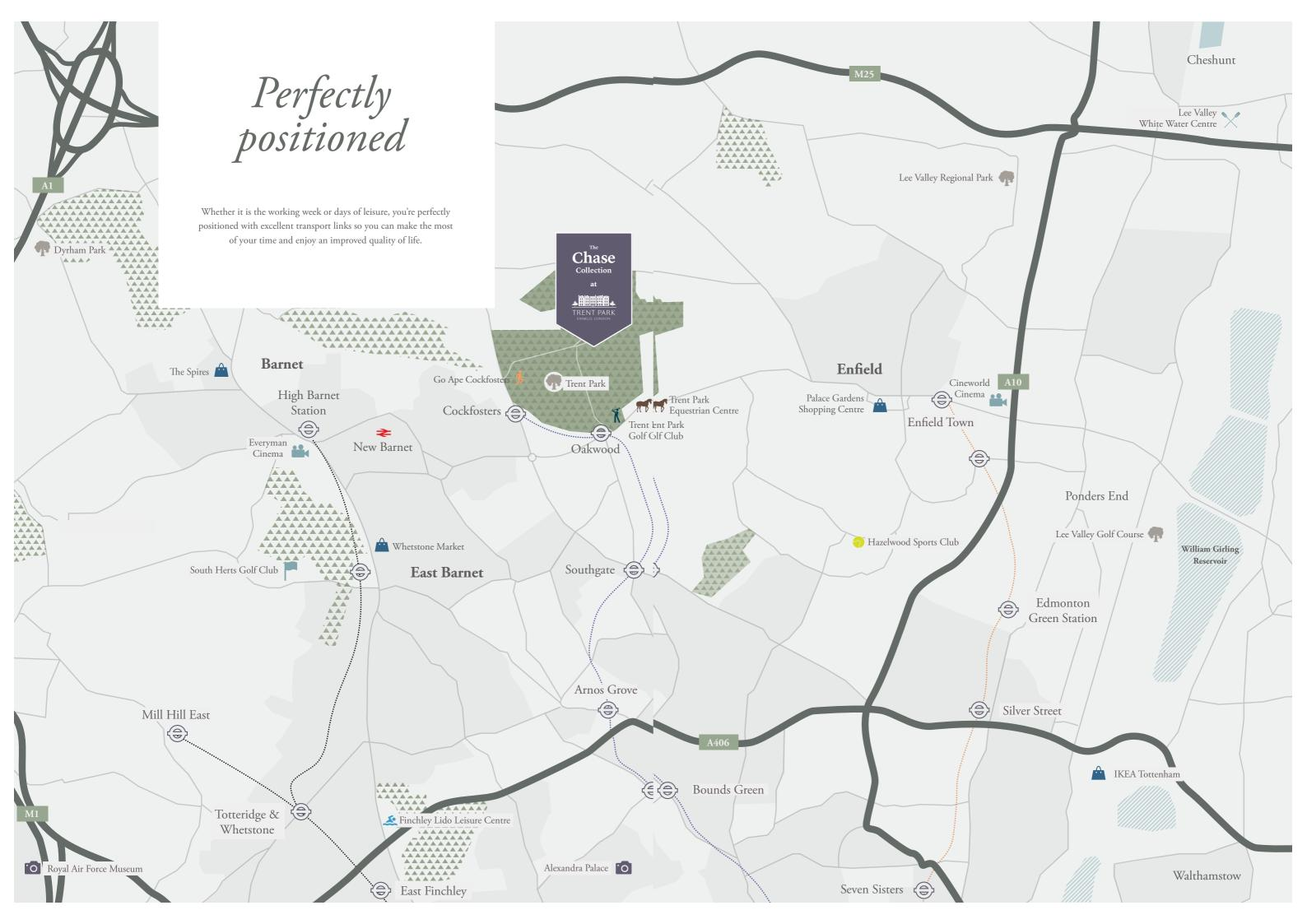


# Tranquil surroundings with all the right connections



#### Your journey starts here

Walk through the parkland to reach Cockfosters and Oakwood tube stations on the Piccadilly line. There will be a regular courtesy shuttle bus, within the development, to Oakwood Hill station. The underground will take you direct to King's Cross in under 27 minutes, with other central London destinations readily accessible. Junction 24 of the M25 is four and a half miles away, while Heathrow and Luton airports are each accessible by road in under fifty minutes.



The Chase Collection Trent Park

## Close to outstanding schools and nurseries

Living at Trent Park means you'll be within 5 miles of 69 nurseries, 47 'Outstanding' Ofsted-rated primary schools, 21 'Outstanding' Ofsted-rated secondary schools and 17 independent schools. It's the perfect location for you to raise a family and give your children the best possible start.

#### Nursery Schools

Shining Stars Day Nursery

**♦ 8** min **♦ 7** min

Blue Planet Montessori

Stars Nursery Southgate

 $\bigcirc 5$  10 min  $\bigcirc 5$  8 min

Salcombe Day Nursery

Livingstone Primary & Nursery School

→ 11 min 
→ 13 min

#### Primary and Preparatory Schools

State school Ofsted: Outstanding Trent Park CE Primary School

Independent school Salcombe Preparatory School

State school Ofsted: Good Merryhills Primary School

Independent school Lyonsdown School

₱ 19 min 
₱ 14 min

Independent school Ofsted: Outstanding

St John's School

#### Secondary Schools

State school
Ofsted: Good
Southgate School

Grammar school Ofsted: Outstanding The Latymer School

Independent school Ofsted: Outstanding St John's Senior School

Academy Ofsted: Outstanding Dame Alice Owen's School

State school Ofsted: Outstanding Highlands School







16

1

# Getting to know your surroundings

Our Shared Ownership apartments sit within the Bevan House, Barnham House and Milner House buildings on the south edge of Trent Park's illustrious grounds, facing out towards Trent Park Golf Course.

We also have 2 bedroom apartments available at The Kendrick Collection, Bruton House and Lyon House located behind The Chase Collection, adjacent to the Daffodil Lawn and the historic Mansion House in view.







The Chase Collection Trent Park

## Out and about

Play a round or visit the driving range at the Trent Park Golf Course, barely a tee shot away, and one of the best public pay-and-play 18-hole courses in London. Take a lesson at the Trent Park Equestrian Centre and go riding in the park. Also a short stroll away is the Southgate Hockey Centre, which additionally offers all-weather football pitches and Nordic walking. For an adrenaline adventure, head for the zip wire at Go Ape, Cockfosters and experience speeds of up to 45 mph.

For everyday relaxation, simply take a stroll in the park, watch the mandarin ducks on the lakes or maybe even spot a Muntjac deer. Mixing ancient woodland and grassland, Trent Park is also home to rare trees and orchids. Go wherever your mood takes you, or follow the walking routes that pass historic memorials such as Sassoon's Obelisk, the Duke's Pyramid and Camlet Moat.



Browse the local shops and boutiques of Cockfosters High Street, an easy walk away. Join friends for lunch at Miracles Bistro or Skewd Kitchen, then have evening cocktails or an intimate dinner at La Petite Auberge. The Power of Health Café is perfect for a postworkout bite or lazy breakfast, while Middeys is also a popular brunch destination.













2

The Chase Collection

Trent Park

# Interiors to match the splendour of the exterior

Generous-sized rooms finished to a high specification are full of natural light, complementing the semi-rural setting. The contemporary décor is additionally offset by historical touches that echo the distinguished heritage of its magnificent surroundings.

### It's all in the details

#### Kitchen

- Contemporary matt cashmere kitchens with laminate worktop and upstand
- Under-unit lighting to wall cabinets
- Stainless steel 1½ bowl sink with chrome mixer tap
- Glass splashback to hob
- Induction hob with integrated cooker hood
- Zanussi electric oven at mid height
- Zanussi integrated fridge/freezer and dishwasher
- Integrated recycling bins
- Freestanding washer/dryer to utility cupboard in hall

#### Bathroom

- Contemporary white sanitaryware with back to wall toilet, soft close seat and semi-recessed basin with vanity top to match bath panel
- White bath with Vado thermostatic bath/shower mixer and frameless glass bath screen
- Vado chrome mixer tap to basin
- Porcelanosa large format wall tiling to bath and shower area and vanity area
- Chrome electric heated towel rail
- Mirror above vanity area

#### En suite

- Contemporary white sanitaryware with back to wall toilet, soft close seat and semi recessed basin with vanity top to match bath panel
- White shower tray with Vado thermostatic shower mixer and glass shower screen
- Vado chrome mixer tap to basin
- Porcelanosa large format wall tiling to shower and vanity area
- Chrome electric heated towel rail
- Mirror above vanity area

#### **Flooring**

- Wood plank effect laminate flooring to hall, kitchen/ dining area and living room
- Porcelanosa floor tiles to bathroom
- Luxury twist pile grey carpet to bedrooms

#### General

- White painted wooden double glazed windows
- Walls and ceilings painted matt white
- Architraves and skirtings painted satin white
- White entrance door with viewer
- White panelled internal doors with lever on rose chrome door furniture
- Ideal combi boiler with contemporary white radiators
- Lockable post box located in communal entrance lobby
- NHBC building warranty and a 1-year LGAH warranty

#### **Electrical**

- Video entry system with handset to hall
- White LED downlights to hall, kitchen/dining area, living room and bathroom
- Pendant lighting to bedrooms
- White sockets and switches throughout
- Media point to living room containing two double plug sockets, TV socket, double data socket
- TV and telephone point to master bedroom
- Smoke detector and heat detector
- Shaver socket to bathroom and ensuite

#### **Communal Facilities**

- Gated development with fob access
- 24-hour on-site security and Estate Manager
- Shuttle bus service from development to Oakwood Hill station
- Lift
- Carpet to lobby and corridors
- Landscaped gardens at ground level
- Cycle storage
- One parking space per apartment















1, 2 & 3 Bedroom
Apartments

## 1 bedroom apartment

Plot 4

Total Area

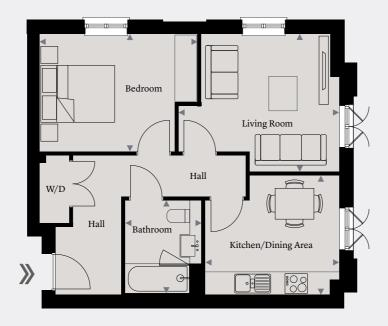
53.22 sq m / 573 sq ft

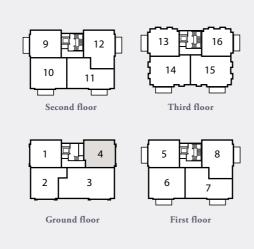
Kitchen/Dining Area 3.52m x 3.15m	11'6" x 10'4"
Living Room 4.22m x 3.63m	13'10" x 11'10"
Bedroom 4.18m x 3.09m	13'8" x 10'1"
Bathroom 2.44m x 2.02m	8'0" x 6'7"

#### **♦** Measurement Points W/D – Washer/Dryer

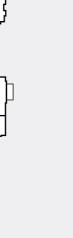
The floorplans provided are intended to only give a general indication of the proposed floor layout and are not drawn to scale. Measurements are given to the widest point, are approximate and are given as a guide only. Unless specifically incorporated in writing into the sales contract the specification is not intended to form part of any contract or warranty.







 $\sqrt{\frac{1}{N}}$ 







#### **Bevan House**

## 1 bedroom apartment

Plots 1, 5 & 9

Total Area 54.03 sq m / 582 sq ft

Kitchen/Dining Area 3.78m x 3.14m	12'4" x 10'3"
Living Room 4.23m x 3.64m	13'10" x 11'11"
Bedroom 4.17m x 3.11m	13'8" x 10'2"
<b>Bathroom</b> 2.44m x 2.02m	8'0" x 6'7"

#### **♦** Measurement Points W/D – Washer/Dryer

\*Terrace to plot 1. The floorplans provided are intended to only give a general indication of the proposed floor layout and are not drawn to scale. Measurements are given to the widest point, are approximate and are given as a guide only. Unless specifically incorporated in writing into the sales contract the specification is not intended to form part of any contract or warranty.





## 1 bedroom apartment

Plots 13 & 16\*

Total Area

54.32 sq m / 585 sq ft

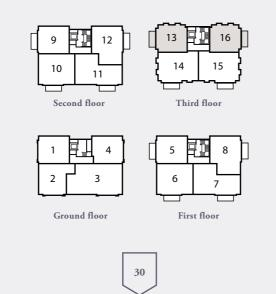
Kitchen/Dining Area	
3.58m x 3.37m	11'8" x 11'0"
Living Room 4.13m x 3.11m	13'6" x 10'2"
Bedroom 3.67m x 3.56m	12'0" x 11'8"
Bathroom 2.45m x 2.02m	8'0" x 6'7"

#### **♦** Measurement Points W/D – Washer/Dryer

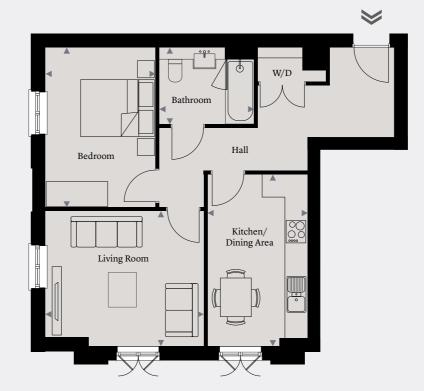
\*Plot 16 is handed. The floorplans provided are intended to only give a general indication of the proposed floor layout and are not drawn to scale. Measurements are given to the widest point, are approximate and are given as a guide only. Unless specifically incorporated in writing into the sales contract the specification is not intended to form part of any contract or warranty.

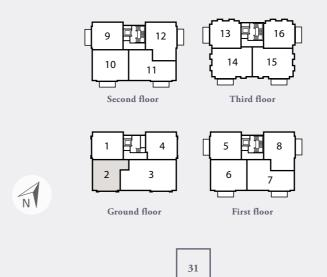






 $\sqrt{\frac{1}{N}}$ 





#### **Bevan House**

## 1 bedroom apartment

Plot 2

**Total Area** 59.51 sq m / 641 sq ft

Kitchen/Dining Area
4.53m x 2.65m
14'10" x 8'8"

Living Room
4.17m x 3.57m
13'8" x 11'8"

Bedroom
4.22m x 2.90m
13'10" x 9'6"

Bathroom
2.50m x 2.33m
8'2" x 7'7"

#### **♦** Measurement Points W/D – Washer/Dryer

The floorplans provided are intended to only give a general indication of the proposed floor layout and are not drawn to scale. Measurements are given to the widest point, are approximate and are given as a guide only. Unless specifically incorporated in writing into the sales contract the specification is not intended to form part of any contract or warranty.



## 2 bedroom apartment

Plots 8 & 12

Total Area

70.61 sq m / 760 sq ft

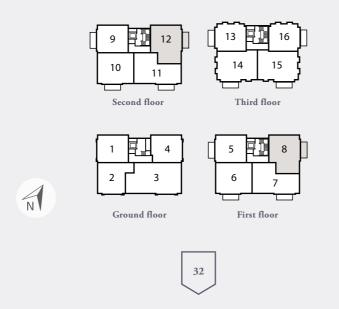
Kitchen/Dining Area	
3.99m x 2.92m	13'1" x 9'6"
Living Room	
3.89m x 3.74m	12'9" x 12'3"
Bedroom 1	
4.62m x 2.92m	15'1" x 9'6"
Bedroom 2	
3.69m x 3.26m	12'1" x 10'8"
Bathroom	
2.45m x 2.02m	8'0" x 6'7"

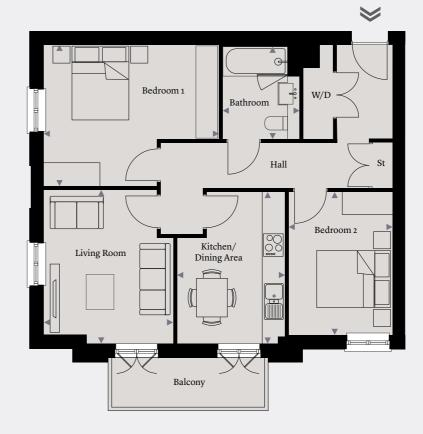
#### **♦** Measurement Points W/D – Washer/Dryer

The floorplans provided are intended to only give a general indication of the proposed floor layout and are not drawn to scale. Measurements are given to the widest point, are approximate and are given as a guide only. Unless specifically incorporated in writing into the sales contract the specification is not intended to form part of any contract or warranty.











#### **Bevan House**

## 2 bedroom apartment

Plots 6 & 10

**Total Area** 71.49 sq m / 770 sq ft

Kitchen/Dining Area	
3.99m x 2.85m	13'1" x 9'4"
Living Room	
3.99m x 3.42m	13'1" x 11'2"
Bedroom 1	
4.62m x 3.73m	15'1" x 12'2"
Bedroom 2	
3.77m x 2.73m	12'4" x 8'11"
Bathroom	
2.44m x 2.33m	8'0" x 7'7"

## ◆ Measurement Points St – Store W/D – Washer/Dryer

The floorplans provided are intended to only give a general indication of the proposed floor layout and are not drawn to scale. Measurements are given to the widest point, are approximate and are given as a guide only. Unless specifically incorporated in writing into the sales contract the specification is not intended to form part of any contract or warranty.



## 2 bedroom apartment

Plots 7 & 11

Total Area

75.78 sq m / 816 sq ft

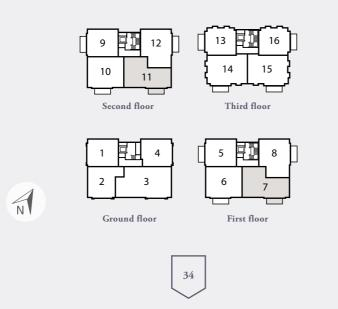
Kitchen/Dining Area 3.78m x 3.20m	12'4" x 10'5"
Living Room 4.97m x 3.10m	16'3" x 10'2"
Bedroom 1 5.53m x 2.75m	18'1" x 8'11"
En suite 2.70m x 1.88m	8'10" x 6'2"
Bedroom 2 4.32m x 2.70m	14'2" x 8'10"
Bathroom 2.70m x 2.04m	8'10" x 6'8"

#### **♦** Measurement Points W/D – Washer/Dryer

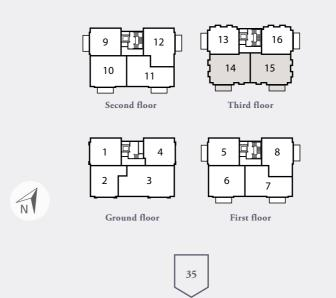
The floorplans provided are intended to only give a general indication of the proposed floor layout and are not drawn to scale. Measurements are given to the widest point, are approximate and are given as a guide only. Unless specifically incorporated in writing into the sales contract the specification is not intended to form part of any contract or warranty.











#### **Bevan House**

## 2 bedroom apartment

Plots 14 & 15\*

**Total Area** 76.81 sq m / 827 sq ft

ı		
	Kitchen/Dining Area 3.93m x 3.35m	12'10" x 10'11"
	Living Room 4.83m x 4.10m	15'10" x 13'5"
	Bedroom 1 3.88m x 3.33m	12'8" x 10'11"
	En suite 2.00m x 1.85m	6'6" x 6'0"
	Bedroom 2 4.08m x 3.32m	13'4" x 10'10"
	Bathroom 2.50m x 2.02m	8'2" x 6'7"
1		

## ◆ Measurement Points St – Store W/D – Washer/Dryer

\*Plot 15 is handed. The floorplans provided are intended to only give a general indication of the proposed floor layout and are not drawn to scale. Measurements are given to the widest point, are approximate and are given as a guide only. Unless specifically incorporated in writing into the sales contract the specification is not intended to form part of any contract or warranty.



## 3 bedroom apartment

Plot 3

Total Area

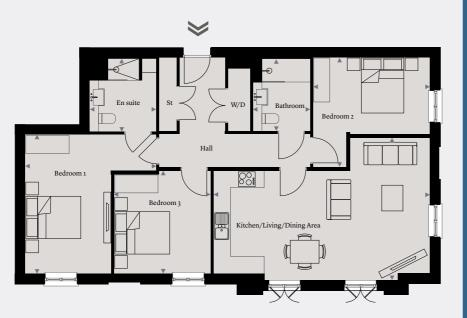
104.57 sq m / 1,126 sq ft

_		
	Kitchen/Living/Dining Area 7.64m x 4.82m	25'0" x 15'9"
	Bedroom 1 4.92m x 4.65m	16'1" x 15'3"
	En suite 2.58m x 2.38m	8'5" x 7'9"
	Bedroom 2 4.11m x 3.88m	13'5" x 12'8"
	Bedroom 3 3.52m x 3.44m	11'6" x 11'3"
	Bathroom 2.55m x 2.02m	8'4" x 6'7"

## ◆ Measurement Points St – StoreW/D – Washer/Dryer

The floorplans provided are intended to only give a general indication of the proposed floor layout and are not drawn to scale. Measurements are given to the widest point, are approximate and are given as a guide only. Unless specifically incorporated in writing into the sales contract the specification is not intended to form part of any contract or warranty.







N

Barnham House

1, 2 & 3 Bedroom Apartments

## 1 bedroom apartment

Plot 4

Total Area

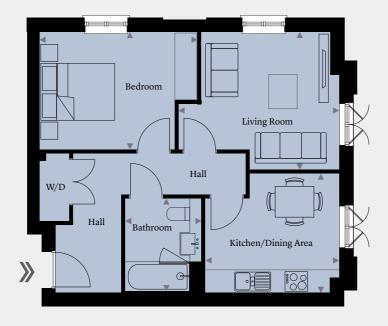
53.22 sq m / 573 sq ft

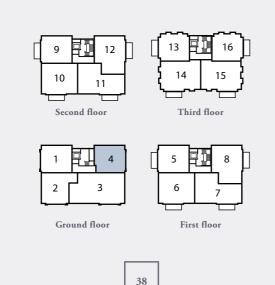
Kitchen/Dining Area	
3.52m x 3.15m	11'6" x 10'4"
Living Room	
4.22m x 3.63m	13'10" x 11'10"
Bedroom	
4.18m x 3.09m	13'8" x 10'1"
Bathroom	
2.44m x 2.02m	8'0" x 6'7"

#### **♦** Measurement Points W/D – Washer/Dryer

The floorplans provided are intended to only give a general indication of the proposed floor layout and are not drawn to scale. Measurements are given to the widest point, are approximate and are given as a guide only. Unless specifically incorporated in writing into the sales contract the specification is not intended to form part of any contract or warranty.







 $\sqrt{\frac{1}{N}}$ 



#### **Barnham House**

## 1 bedroom apartment

Plots 1, 5 & 9

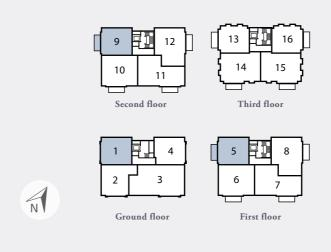
Total Area 54.03 sq m / 582 sq ft

Kitchen/Dining Area	
3.78m x 3.14m	12'4" x 10'3"
Living Room 4.23m x 3.64m	13'10" x 11'11"
Bedroom 4.17m x 3.11m	13'8" x 10'2"
Bathroom 2.44m x 2.02m	8'0" x 6'7"

#### **♦** Measurement Points W/D – Washer/Dryer

\*Terrace to plot 1. The floorplans provided are intended to only give a general indication of the proposed floor layout and are not drawn to scale. Measurements are given to the widest point, are approximate and are given as a guide only. Unless specifically incorporated in writing into the sales contract the specification is not intended to form part of any contract or warranty.





## 1 bedroom apartment

Plots 13 & 16\*

Total Area

54.32 sq m / 585 sq ft

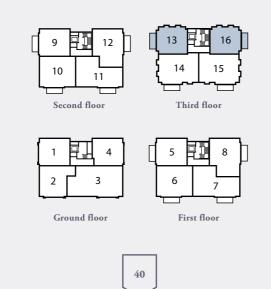
Kitchen/Dining Area	
3.58m x 3.37m	11'8" x 11'0"
Living Room 4.13m x 3.11m	13'6" x 10'2"
<b>Bedroom</b> 3.67m x 3.56m	12'0" x 11'8"
Bathroom 2.45m x 2.02m	8'0" x 6'7"

#### **♦** Measurement Points W/D – Washer/Dryer

\*Plot 16 is handed. The floorplans provided are intended to only give a general indication of the proposed floor layout and are not drawn to scale. Measurements are given to the widest point, are approximate and are given as a guide only. Unless specifically incorporated in writing into the sales contract the specification is not intended to form part of any contract or warranty.

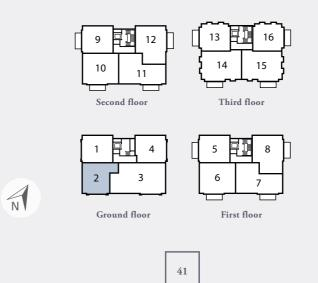






N





#### **Barnham House**

## 1 bedroom apartment

Plot 2

**Total Area** 59.51sq m / 641 sq ft

Kitchen/Dining Area
4.53m x 2.65m
14'10" x 8'8"

Living Room
4.17m x 3.57m
13'8" x 11'8"

Bedroom
4.22m x 2.90m
13'10" x 9'6"

Bathroom
2.50m x 2.33m
8'2" x 7'7"

#### **♦** Measurement Points W/D – Washer/Dryer

The floorplans provided are intended to only give a general indication of the proposed floor layout and are not drawn to scale. Measurements are given to the widest point, are approximate and are given as a guide only. Unless specifically incorporated in writing into the sales contract the specification is not intended to form part of any contract or warranty.



## 2 bedroom apartment

Plots 8 & 12

Total Area

70.61 sq m / 760 sq ft

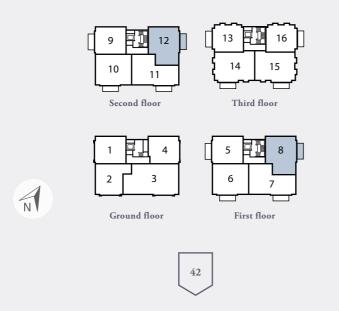
Kitchen/Dining Area	
3.99m x 2.92m	13'1" x 9'6"
Living Room	
3.89m x 3.74m	12'9" x 12'3"
Bedroom 1	
4.62m x 2.92m	15'1" x 9'6"
Bedroom 2	
3.69m x 3.26m	12'1" x 10'8"
Bathroom	
2.45m x 2.02m	8'0" x 6'7"

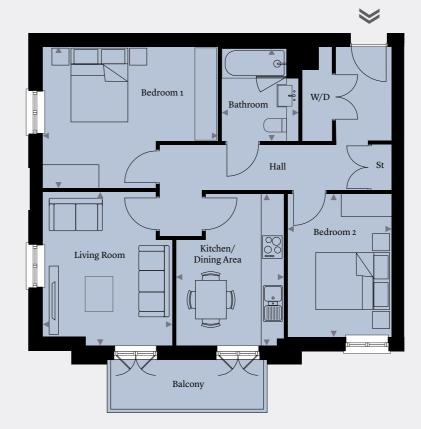
#### **♦** Measurement Points W/D – Washer/Dryer

The floorplans provided are intended to only give a general indication of the proposed floor layout and are not drawn to scale. Measurements are given to the widest point, are approximate and are given as a guide only. Unless specifically incorporated in writing into the sales contract the specification is not intended to form part of any contract or warranty.











#### **Barnham House**

## 2 bedroom apartment

Plots 6 & 10

**Total Area** 71.49 sq m / 770 sq ft

Kitchen/Dining Area	
3.99m x 2.85m	13'1" x 9'4"
Living Room	
4.04m x 3.42m	13'3" x 11'2"
Bedroom 1	
4.62m x 3.73m	15'1" x 12'2"
Bedroom 2	
3.77m x 2.73m	12'4" x 8'11"
Bathroom	
2.44m x 2.33m	8'0" x 7'7"

## ◆ Measurement Points St – Store W/D – Washer/Dryer

The floorplans provided are intended to only give a general indication of the proposed floor layout and are not drawn to scale. Measurements are given to the widest point, are approximate and are given as a guide only. Unless specifically incorporated in writing into the sales contract the specification is not intended to form part of any contract or warranty.



## 2 bedroom apartment

Plots 7 & 11

Total Area

75.78 sq m / 816 sq ft

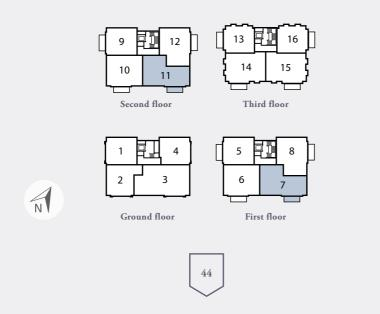
Kitchen/Dining Area	
3.78m x 3.20m	12'4" x 10'5"
Living Room	
4.97m x 3.10m	16'3" x 10'2"
Bedroom 1	
5.53m x 2.75m	18'1" x 8'11"
En suite	
2.70m x 1.88m	8'10" x 6'2"
Bedroom 2	
4.32m x 2.70m	14'2" x 8'10"
Bathroom	
2.70m x 2.04m	8'10" x 6'8"

#### **♦** Measurement Points W/D – Washer/Dryer

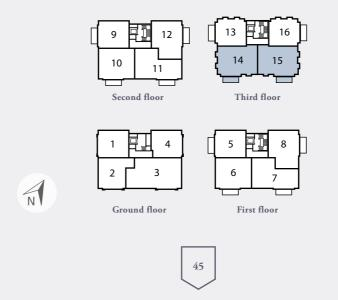
The floorplans provided are intended to only give a general indication of the proposed floor layout and are not drawn to scale. Measurements are given to the widest point, are approximate and are given as a guide only. Unless specifically incorporated in writing into the sales contract the specification is not intended to form part of any contract or warranty.











#### **Barnham House**

## 2 bedroom apartment

Plots 14 & 15\*

Total Area

76.81 sq m / 827 sq ft

Kitchen/Dining Area 3.93m x 3.35m	12'10" x 10'11"
Living Room 4.83m x 4.10m	15'10" x 13'5"
<b>Bedroom 1</b> 3.88m x 3.33m	12'8" x 10'11"
En suite 2.00m x 1.85m	6'6" x 6'0"
Bedroom 2 4.08m x 3.32m	13'4" x 10'10"
Bathroom 2.50m x 2.02m	8'2" x 6'7"

## ◆ Measurement Points St – Store W/D – Washer/Dryer

\*Plot 15 is handed. The floorplans provided are intended to only give a general indication of the proposed floor layout and are not drawn to scale. Measurements are given to the widest point, are approximate and are given as a guide only. Unless specifically incorporated in writing into the sales contract the specification is not intended to form part of any contract or warranty.



## 3 bedroom apartment

Plot 3

Total Area

104.57 sq m / 1,126 sq ft

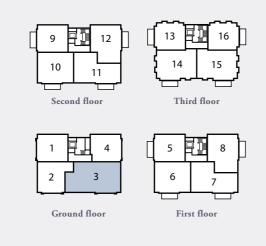
Kitchen/Living/D	ining Area 25'0" x 15'9"
Bedroom 1	2)0 11))
4.92m x 4.65m	16'1" x 15'3"
En suite 2.58m x 2.38m	8'5" x 7'9"
Bedroom 2 4.11m x 3.88m	13'5" x 12'8"
Bedroom 3 3.52m x 3.44m	11'6" x 11'3"
Bathroom 2.55m x 2.02m	8'4" x 6'7"
	01120,

◆ Measurement Points St – StoreW/D – Washer/Dryer

The floorplans provided are intended to only give a general indication of the proposed floor layout and are not drawn to scale. Measurements are given to the widest point, are approximate and are given as a guide only. Unless specifically incorporated in writing into the sales contract the specification is not intended to form part of any contract or warranty.







N

Milner House

1 & 2 Bedroom Apartments

#### Milner House

## 1 bedroom apartment

Plots 1 & 5

Total Area

54.03 sq m / 582 sq ft

ı		
ı	Kitchen/Dining Area	
ı	3.78m x 3.14m	12'4" x 10'3"
ı	Living Room	
ı	4.23m x 3.64m	13'10" x 11'11"
ı	Bedroom	
ı	4.17m x 3.11m	13'8" x 10'2"
	Bathroom	
ı	2.44m x 2.02m	8'0" x 6'7"
ı		

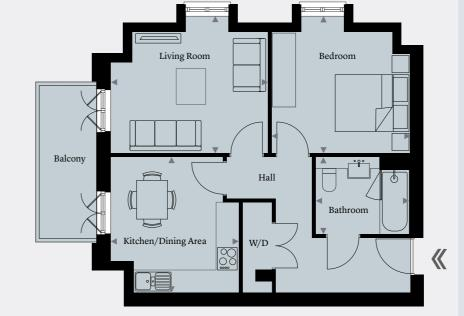
### Measurement Points W/D – Washer/Dryer

\*Terrace to plot 1. The floorplans provided are intended to only give a general indication of the proposed floor layout and are not drawn to scale. Measurements are given to the widest point, are approximate and are given as a guide only. Unless specifically incorporated in writing into the sales contract the specification is not intended to form part of any contract or warranty.









# Ground floor First floor Second floor

#### Milner House

## 1 bedroom apartment

Plots 9 & 12\*\*

**Total Area** 54.32 sq m / 585 sq ft

Kitchen/Dining Area
3.58m x 3.37m

Living Room
4.13m x 3.11m

Bedroom
3.67m x 3.56m

12'0" x 11'8"

Bathroom
2.45m x 2.02m

8'0" x 6'7"

#### **♦** Measurement Points W/D – Washer/Dryer

\*\*Plot 12 is handed. The floorplans provided are intended to only give a general indication of the proposed floor layout and are not drawn to scale. Measurements are given to the widest point, are approximate and are given as a guide only. Unless specifically incorporated in writing into the sales contract the specification is not intended to form part of any contract or warranty.



#### Milner House

## 2 bedroom apartment

Plots 4 & 8

Total Area

70.61 sq m / 760 sq ft

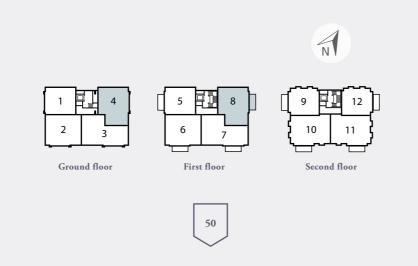
Kitchen/Dining Area	
3.99m x 2.92m	13'1" x 9'6"
Living Room	
3.89m x 3.74m	12'9" x 12'3"
Bedroom 1	
4.62m x 2.92m	15'1" x 9'6"
Bedroom 2	
3.69m x 3.26m	12'1" x 10'8"
Bathroom	
2.45m x 2.02m	8'0" x 6'7"

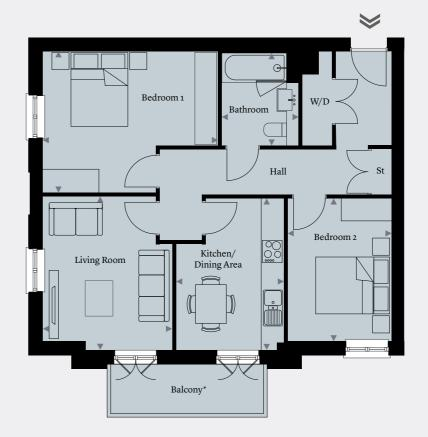
#### **♦** Measurement Points W/D – Washer/Dryer

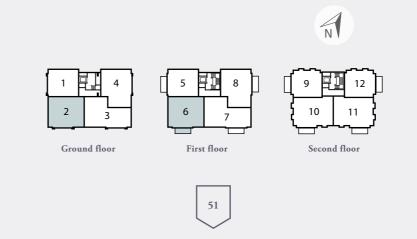
\*Terrace to plot 4. The floorplans provided are intended to only give a general indication of the proposed floor layout and are not drawn to scale. Measurements are given to the widest point, are approximate and are given as a guide only. Unless specifically incorporated in writing into the sales contract the specification is not intended to form part of any contract or warranty.











#### Milner House

## 2 bedroom apartment

Plots 2 & 6

**Total Area** 71.49 sq m / 770 sq ft

Kitchen/Dining Area		
3.99m x 2.85m	13'1" x 9'4"	
Living Room		
4.04m x 3.42m	13'3" x 11'2"	
Bedroom 1		
4.62m x 3.73m	15'1" x 12'2"	
Bedroom 2		
3.77m x 2.73m	12'4" x 8'11"	
Bathroom		
2.44m x 2.33m	8'0" x 7'7"	

## ◆ Measurement Points St – Store W/D – Washer/Dryer

\*Terrace to plot 2. The floorplans provided are intended to only give a general indication of the proposed floor layout and are not drawn to scale. Measurements are given to the widest point, are approximate and are given as a guide only. Unless specifically incorporated in writing into the sales contract the specification is not intended to form part of any contract or warranty.



#### Milner House

## 2 bedroom apartment

Plots 3 & 7

Total Area

75.78 sq m / 816 sq ft

Kitchen/Dining Area 3.78m x 3.20m	12'4" x 10'5"
Living Room 4.97m x 3.10m	16'3" x 10'2"
Bedroom 1 5.53m x 2.75m	18'1" x 8'11"
En suite 2.70m x 1.88m	8'10" x 6'2"
Bedroom 2 4.32m x 2.70m	14'2" x 8'10"
Bathroom 2.70m x 2.04m	8'10" x 6'8"

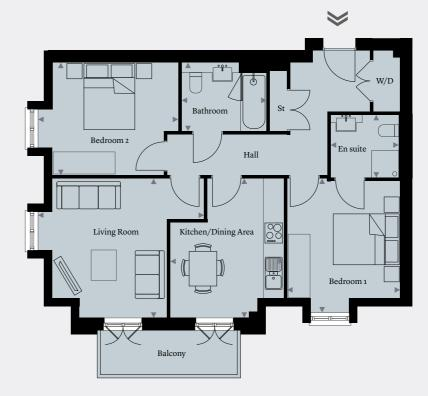
#### **♦** Measurement Points W/D – Washer/Dryer

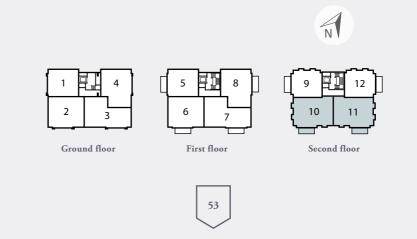
\*Terrace to plot 3. The floorplans provided are intended to only give a general indication of the proposed floor layout and are not drawn to scale. Measurements are given to the widest point, are approximate and are given as a guide only. Unless specifically incorporated in writing into the sales contract the specification is not intended to form part of any contract or warranty.











#### Milner House

## 2 bedroom apartment

Plots 10 & 11\*\*

Total Area

76.81 sq m / 827 sq ft

Kitchen/Dining Area 3.93m x 3.35m	12'10" x 10'11"
Living Room 4.83m x 4.10m	15'10" x 13'5"
Bedroom 1 3.88m x 3.33m	12'8" x 10'11"
En suite 2.00m x 1.85m	6'6" x 6'0"
Bedroom 2 4.08m x 3.32m	13'4" x 10'10"
Bathroom 2.50m x 2.02m	8'2" x 6'7"

## ◆ Measurement Points St – Store W/D – Washer/Dryer

\*\*Plot 11 is handed. The floorplans provided are intended to only give a general indication of the proposed floor layout and are not drawn to scale. Measurements are given to the widest point, are approximate and are given as a guide only. Unless specifically incorporated in writing into the sales contract the specification is not intended to form part of any contract or warranty.



# Let Shared Ownership be your step onto the property ladder

This home ownership scheme allows you to buy an initial share in your home and rent the remaining share. Over time, you can then buy more shares in your home until you own the full 100%. Find out more...



#### Q: How does Shared Ownership work?

The Shared Ownership scheme is simple, you buy an initial share of between 30% and 75% of the home's full value and pay a subsidised rent on the remainder. You may purchase further shares (up to 100%) as your circumstances change, should you choose to.

#### Q: Do I need to live or work in the area?

Priority will be given to people who live or work in the London Borough of Enfield for a period following release. Thereafter you do not need to live or work in the Borough to be able to purchase a home.

## Q: How do I know what percentage I can purchase?

You can purchase any share from 30% to 75% of the initial purchase price. You will be asked to speak to a financial advisor to assess what share you can buy that is both affordable and sustainable.

#### Q: Will I need a deposit?

Yes, you still need a deposit, but only on the percentage of the property you are buying. Mortgage deposits can often be from 10% of the share value.

#### Q: Is it cheaper than renting?

Shared Ownership can be cheaper than renting privately as the mortgage cost and low rent usually add up to less than the equivalent rental payments to a landlord.

#### Q: What if I already have a home?

If you already own a property you would need to have confirmed the sale of your home when you apply to buy via Shared Ownership. Your application would be assessed based on your housing need for you to be considered for Shared Ownership.

#### Q: Can I buy a property on my own?

If you earn or have a household income up to a maximum of £90,000 per annum, you could be eligible. You can also use Shared Ownership to buy alone or with another person as long as your joint incomes don't exceed the maximum earnings bracket.

#### Q: How is the rent calculated?

On the share you don't own, we charge a rent of between 1.90% and 2.75%, depending on which apartment you choose. Our Sales Consultant and your financial advisor can give you further details based on your specific circumstances.

YOU BOUGHT:

30%

SHARE OF YOUR NEW HOME YOUR DEPOSIT:

10%

DEPOSIT ON THE SHARE VALUE

## Q: Can I buy additional shares in the property?

Yes, you can. This is known as "staircasing". When you buy more shares in your home, your home is revalued and you buy the shares at the current market value, at the time you are buying the shares. You can staircase up to 100%.

When you own your apartment 100% you will also benefit from the use of the on-site swimming pool and gym.

#### Q: Can I rent out my property?

You cannot grant an assured shorthold tenancy on a Shared Ownership property. If you want to get a lodger you can, however, you need to be able to afford to purchase the home without any assistance.

#### Q: Will I have to pay Stamp Duty?

When you buy a share in one of our homes you will have to pay a Stamp Duty Land Tax (SDLT). We advise you consult your Solicitor as to the amount payable at the point of your legal completion.

There are two ways to pay on a newly built (new Lease) property. Making a one-off payment based on the total market value of the property or paying any SDLT due in stages. If you decide to make a one-off payment upfront this is known as making a "market value election". If you choose to pay SDLT in stages then you pay SDLT on the initial purchase amount. Should you choose to pay SDLT in stages, you will not have to make any further payments until you own more than an 80% share of the property.

#### Q: What if I want to sell my property?

When you want to sell your Shared Ownership home Legal & General Affordable Homes has a time period specified within your lease to offer the property to another eligible shared owner. If we are unable to source a suitable purchaser in this time, you can put the property on the open market.

"You don't need our permission for decorating"

#### Q: How will I pay my rent?

Legal & General has appointed a Management Provider, Pinnacle Group, to manage your rental account and will collect the rent on our behalf. They will be in touch with more information nearer the time of completion.

## Q: Who will manage my property and the communal areas of the building?

Our Management Provider, Pinnacle Group, will manage your property. They are your first point of contact for any queries about your home. They will collect rent and service charges, and help you if you want to staircase or sell. They will also oversee the work of Cluttons, who have been appointed by Berkeley Homes to carry out the management and maintenance of the building and communal areas, on behalf of all Trent Park residents.

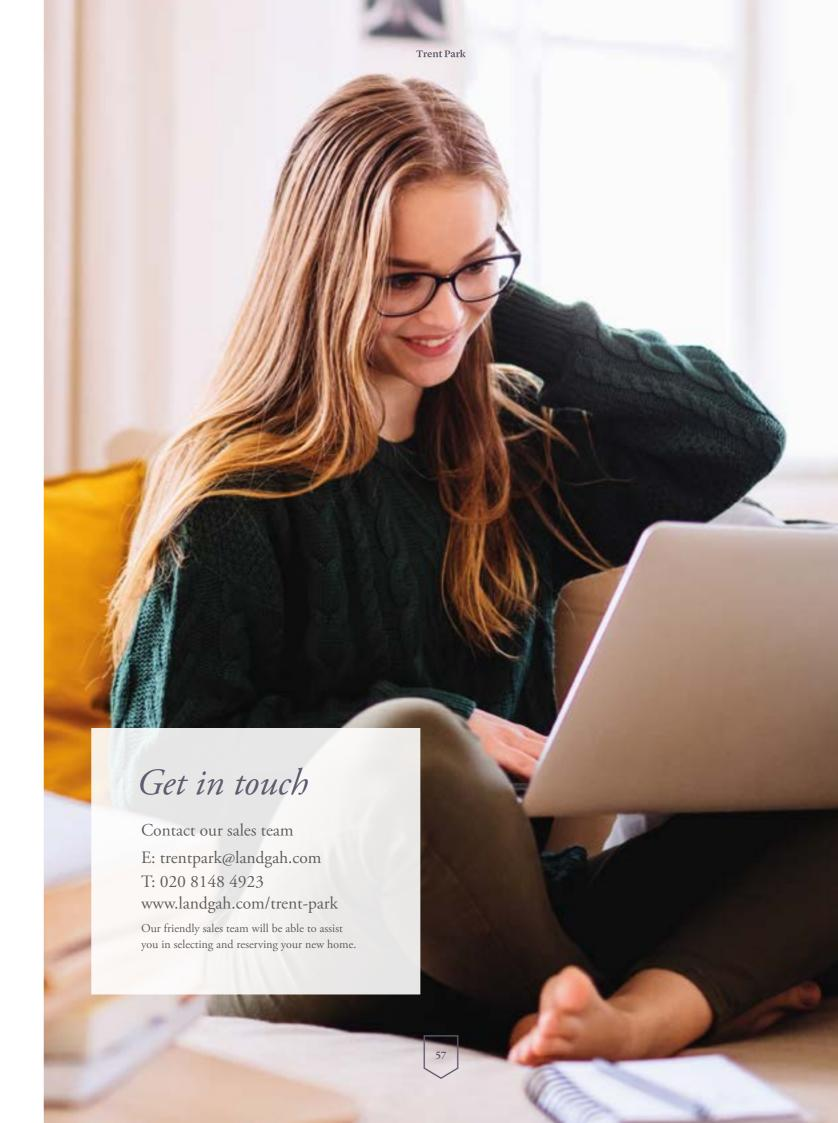
#### Q: What does my service charge include?

Service charges are fees that each property contributes to for the maintenance of the common internal and external areas such as the on-site security, shuttle bus, landscaping, cleaning and building insurance. This charge will be collected with your monthly rent payment by Pinnacle Group. Your Sales Consultant will provide you with the cost and your Solicitor will be provided with the breakdown of what the costs cover.

## Q: What is the length of the lease? The lease is for 125 years.

## Q: Can I decorate and make improvements to my home?

Yes, you don't need our permission for decorating or simple repairs, however, you would need to get permission for larger works to ensure it does not affect the structure of the building.





## About Legal & General

There is a shortage of affordable housing in the UK, especially in places where people prefer to live. The high level of deposit required to buy a home outright means many people can't afford to access a new home and are stuck renting.

Legal & General Affordable Homes was created to make a real difference to the number of affordable homes available in England. Our purpose is to increase the supply of affordable housing by investing long-term institutional capital to build more affordable homes for those that need them.

We are a subsidiary of Legal & General Capital who invest in key sectors where there has previously been a shortage of investment and innovation. Our sister companies, such as CALA Homes and Legal & General Modular Homes are testament to the commitment Legal & General are making to housing provision, innovation and environmental sustainability in the UK.

We aim to build 3,000 affordable homes per year by 2023, with half available as Shared Ownership. We are committed to providing well managed, high-quality homes with excellent customer service.

We look forward to welcoming you as a Legal & General customer and helping you build your future at Trent Park.



## How to find us

The Chase Collection at Trent Park sits amidst historic parkland within walking distance of both Cockfosters and Oakwood tube stations, with a shuttle bus also available from the latter. To see just how much a Shared Ownership apartment here could offer you, why not come and see us soon?

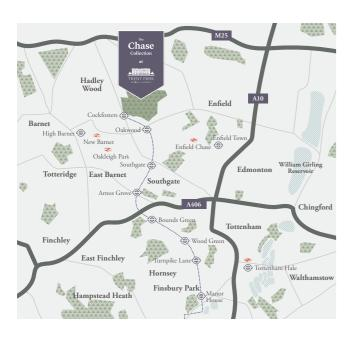
Trent Park, Snakes Lane (off Bramley Road), Enfield, London EN4 0PS

#### The Chase Collection at Trent Park

E: trentpark@landgah.com

T: 0808 163 7788

www.landgah.com/trent-park





Legal & General Affordable Homes terms and conditions apply. All content within this document is indicative only. Legal & General Affordable Homes reserves the right to make any changes at any time. Please speak to a member of our Sales Team for up-to-date information when reserving your new home. Information is correct at the time of going to print. Maps not to scale. Distances and journey times taken from google.co.uk/maps and tfl.gov.uk and are approximate only. Shared Ownership – Terms and conditions apply. This scheme is subject to status and fitting criteria. Minimum and maximum share values will apply and rent is payable on the unsold share. August 2022.





#### Trent Park

Snakes Lane (off Bramley Road), Enfield, London EN4 0PS

Tel: 0808 163 7788

www.landgah.com/trent-park



Afford. Live. Love.